

Medicaid Oral Health Coverage for Adults with Intellectual & Developmental Disabilities – A Fiscal Analysis



National Council on Disability March 9, 2022

National Council on Disability (NCD) 1331 F Street NW, Suite 850 Washington, DC 20004

Medicaid Oral Health Coverage for Adults with Intellectual & Developmental Disabilities – A Fiscal Analysis

National Council on Disability, March 9, 2022 Celebrating 38 years as an independent federal agency

This report is also available in alternative formats. Please visit the National Council on Disability (NCD) website (www.ncd.gov) or contact NCD to request an alternative format using the following information:

ncd@ncd.gov Email

202-272-2004 Voice

202-272-2022 Fax

The views contained in this report do not necessarily represent those of the Administration, as this and all NCD documents are not subject to the A-19 Executive Branch review process.



National Council on Disability

An independent federal agency making recommendations to the President and Congress to enhance the quality of life for all Americans with disabilities and their families.

Letter of Transmittal

March 9, 2022

President Joseph R. Biden Jr. The White House Washington, DC 20500

Dear Mr. President,

People with Intellectual and Developmental Disabilities (I/DD) in the United States suffer significant health disparities compared to their nondisabled counterparts and report unmet medical, prescription and dental needs. With respect to dental needs, Medicaid does not uniformly provide adults with I/DD dental coverage and in 12 states no basic Medicaid dental benefits are provided for adults with I/DD, aside from limited waiver programs available in seven of those states. As a result, people with I/DD in those jurisdictions often forego preventative and routine dental care and seek emergency dental care in hospital emergency rooms at significantly greater costs.

On behalf of the National Council on Disability (NCD), your federal disability policy advisor, I submit this report for your consideration entitled *Medicaid Oral Health Coverage for Adults with Intellectual and Developmental Disabilities – A Fiscal Analysis.* In this report, NCD examines the cost in those jurisdictions of not providing Medicaid dental benefits for adults with I/DD and determines that it is more cost effective and fiscally responsible to provide those benefits than to continue excluding those benefits. Doing so is also consistent with your Administration's commitment to equity for underserved communities, including people with disabilities, and your commitment to fiscal responsibility.

This report was motivated by a central research question: should the Centers for Medicare and Medicaid Services require all state Medicaid agencies to implement Medicaid reimbursement and payment policies that promote access to dental care for adults with I/DD, and would doing so be costeffective over the long term? The answer is "absolutely yes" to both questions. Because Medicaid adult dental benefits vary widely by state, and because there is a dearth of research on how the Medicaid program should best address oral health disparities for adults with I/DD, this report examined the relationship between states' Medicaid dental benefits and the receipt of basic dental care among adults with I/DD; the relationship between state waiver programs and receipt of dental care; and the estimated cost and potential savings of implementing basic dental Medicaid benefits in states that do not currently offer it. Additionally, this study examined the role of coordination between Developmental Disability agencies and Medicaid agencies for improving access to dental care. Finally, the study identified promising Medicaid-funded state and private strategies for expanding dental care for adults with I/DD.

Key findings include that in the 12 states that do not currently provide dental benefits, the total estimated cost of providing extensive dental benefits to adults with I/DD would be approximately

\$19.6 million annually, with those state government's responsible for approximately \$7.3 million of that cost. NCD estimates that these costs would be more than fully recovered through reductions in emergency department use and hospital admissions and reductions in the cost of treating several chronic diseases the root cause of which are poor oral health. We estimate federal and state governments combined would realize a return on investment (ROI) of approximately \$7.7 million beyond recovering the initial cost, annually, and the share of that ROI for those 12 states would total close to \$3 million, annually.

NCD looks forward to briefing your Administration on the findings and recommendations in this report and stands ready to work with federal agencies, state governments, the disability community, and other stakeholders to facilitate better access to oral healthcare for people with I/DD through Medicaid, and to do so as a means of fiscal responsibility as well.

Respectfully submitted,

Ontri 1. Halle

Andrés J. Gallegos Chairman

(The same letter of transmittal was sent to the President Pro Tempore of the U.S. Senate and the Speaker of the U.S. House of Representatives.)

National Council on Disability Members and Staff

Members

Andrés J. Gallegos, *Chairman* Jim Brett, *Vice Chair* Jim Baldwin David D'Arcangelo Munr Kazmir, M.D. Rick Rader, M.D. Neil Romano Daniel C. Schreck Mary G. Vought

Staff

Anne C. Sommers McIntosh, Executive Director Joan M. Durocher, General Counsel & Director of Policy Lisa Grubb, Director of Administration, Finance, and Operations Stacey S. Brown, Staff Assistant Kimie Eacobacci, Legislative Affairs Specialist Netterie Lewis, Administrative Support Specialist Amy Nicholas, Senior Attorney Advisor Nick Sabula, Public Affairs Specialist Amged M. Soliman, Senior Attorney Advisor Ana Torres-Davis, Senior Attorney Advisor Keith Woods, Financial Management Analyst

4 National Council on Disability

Contents

Acknowledgments			
Executive Summary9			
Acronym Glossary			
Introduction			
Chapter 1: Research Questions and Methodology			
Research Methods23			
Virtual Stakeholder Meeting			
Key Informant Interviews24			
Questionnaire of Directors of State Developmental Disabilities Agencies			
Medicaid Oral Health Policy Database (MOHPD)			
T-MSIS Data Analysis25			
Chapter 2: Barriers to Oral Health Care for Adults with I/DD27			
Chapter 3: The Role of Medicaid in Providing Dental Services for Adults with I/DD			
Chapter 4: Analysis of State Medicaid Dental Coverage, Medicaid Reimbursement Rates, and Receipt of Oral Health Care Among Adults with I/DD			
Chapter 5: Opportunities and Recommendations for Change Within Medicaid			
Opportunities in Medicaid47			
Medicaid-funded Initiatives to Expand Access to Services			
Chapter 6: Opportunities Outside of Medicaid55			
Areas for Future Research56			
Conclusions			

Key Recommendations
Congress:
States:
U.S. Department of Health and Human Services
Appendices
Appendix A: Agenda and Attendee List for Virtual Stakeholder Meeting 65
Appendix B: Questionnaire to State Directors of Developmental Disabilities Agencies
Appendix C: Details About the Fifty-State and DC Medicaid Oral Health Policy Database
Appendix D: <i>\CD-10</i> Diagnosis Codes for Autism Spectrum Disorder, Intellectual Disability and Related Conditions, Cerebral Palsy, and Other Developmental Delays85
Appendix E: Details About T-MSIS Sample
Appendix F: Developmental Disabilities Agency Leader Questionnaire Responses About Barriers to Oral Health
Endnotes

Acknowledgments

The National Council on Disability wishes to express its deep appreciation to the National Center for Children in Poverty, Bank Street College of Education, which conducted the primary research and writing of this report. NCD wishes to thank Heather Koball, PHD, Chelsea Fosse, DMD, MPH, and Suma Setty, MPH.

8 National Council on Disability

Executive Summary

dults ages eighteen years and older with intellectual and developmental disabilities (I/DD) experience poorer oral health and significant barriers to obtaining oral health care, relative to adults without I/DD. Poor oral health not only often leads to chronic oral pain and disease, it also increases the likelihood of experiencing poor physical health. Further, poor oral health can lead to poor nutrition, poor sleep, and reduced quality of life.

Most adults with I/DD rely on Medicaid for medical and dental care. State Medicaid programs are not

required to provide adults with dental benefits. Currently, twelve states do not provide adult Medicaid beneficiaries

[P]oor oral health can lead to poor nutrition, poor sleep, and reduced quality of life.

with coverage for basic dental care, exacerbating the barriers to oral health care faced by adults with I/DD.

Recent state-level research suggests that providing adults with dental benefits through Medicaid reduces overall Medicaid costs for states. Expanded Medicaid coverage has been linked to reductions in emergency department (ED) visits and hospital admittances for nontraumatic dental condition (NTDC). Further, studies indicate that receipt of basic dental care reduces the cost of treating other chronic conditions, such as diabetes and heart disease.

Even in states that provide dental benefits in Medicaid, people with I/DD still face barriers to receiving care, in part because of the lack of dental providers who participate in Medicaid who can treat adults with I/DD. Prior research has shown that increasing Medicaid reimbursement rates for physicians increased access to medical care among all adult Medicaid beneficiaries. Prior research has also demonstrated that increasing Medicaid reimbursements for dental providers

> increased receipt of dental care among children. However, prior research has not examined whether increased dental

reimbursement rates increased the availability of dental care for adult Medicaid beneficiaries with I/DD.

This report is motivated by a central research question: should the Centers for Medicare and Medicaid Services (CMS) require state Medicaid agencies to implement Medicaid reimbursement and payment policies that promote access to dental care for adults with I/DD, and could that ultimately be a cost-effective option over the long term?

Because Medicaid adult dental benefits vary widely by state, and because there is a dearth of research on how the Medicaid program should best address oral health disparities for adults with I/DD, this study examines multiple state- and federal-level aspects of the Medicaid program. This research examines the relationship between states' Medicaid dental benefits and the receipt of basic dental care among adults with I/DD, the relationship between state waiver programs and receipt of dental care, and the estimated cost and potential savings of implementing basic dental Medicaid benefits in states that do not currently offer it. The role of coordination between developmental disability (DD) agencies and Medicaid agencies for improving access to dental care is examined. Additionally, the study identifies promising Medicaid-funded state and private strategies for expanding dental care for adults with I/DD.

The mixed methods research approach included a comprehensive review of the literature; interviews and conversations with experts, through a stakeholder meeting

and key informant interviews; a fiftystate and Washington, DC questionnaire administered to state DD agency leaders; and an analysis of Medicaid claims data provided through the Transformed Medicaid Statistical Information System (T-MSIS) by CMS.

Key findings

Relationship between state waiver programs and receipt of dental care;

 Estimated cost and potential savings of implementing basic dental Medicaid benefits in states that do not currently offer it;

Report's Areas of Examination

Relationship between states' Medicaid

dental care among adults with I/DD;

dental benefits and the receipt of basic

- Role of coordination between developmental disability (DD) agencies and Medicaid agencies for improving access to dental care; and
- Promising Medicaid-funded state and private strategies for expanding dental care for adults with I/DD.

estimated cost of providing extensive dental benefits to adults with I/DD would be about

[I]n the twelve states that do not currently provide dental benefits, the total estimated cost of providing extensive dental benefits to adults with I/DD would be about \$19.6 million annually, with state governments responsible for approximately \$7.3 million of that cost. \$19.6 million annually,
with state governments
responsible for
approximately
\$7.3 million of that
cost. NCD estimates
that these costs would
be more than fully
recovered through
reductions in ER use
and hospital admissions
and reductions in the
costs of treating several

include that in the twelve states that do not currently provide dental benefits, the total

chronic diseases. The recovered costs would total approximately \$27.3 million nationwide

and \$8.7 million for states. In other words, federal and state governments combined would see savings, or return on investment (ROI), of \$7.7 million, and the share of that ROI that would return to the twelve states would total close to \$3 million. States' ROIs would vary, ranging from \$15,000 in Oklahoma to as high as \$829,000 in Maryland. Table 7 presents the

total ROI and the states' shares of the ROI.

Another key finding is that adults with I/DD are significantly more likely to receive basic dental care if they live in states with Medicaid dental benefits

for the general adult population, relative to adults with I/DD who live in states without these dental benefits. Additionally, in the twelve states that do not provide basic Medicaid dental benefits to adults, seven have Medicaid waivers that expand

dental benefits for adults with I/DD. Adult Medicaid beneficiaries with I/DD in these waiver states were 50 percent more likely to receive basic dental care, as compared to

adult Medicaid beneficiaries with I/DD in states without waivers.

Even in states with extensive dental benefits, only one-third of adult Medicaid beneficiaries with I/DD received basic dental care, paid for by Medicaid, in a year. Many barriers to receiving dental care for adults with I/DD remain. Among these barriers is the lack of dental providers who participate in Medicaid. Medicaid reimbursement rates are significantly lower than reimbursement rates provided by private insurers. Although T-MSIS data did not allow us to rigorously assess the impact of raising reimbursement rates on the participation of dental care providers in Medicaid (see chapter 3), prior research indicates that raising Medicaid reimbursement rates increases receipt of medical care among the general adult Medicaid beneficiaries. The report concludes with recommendations at the federal and state

[A]dults with I/DD are significantly more likely to receive basic dental care if they live in states with Medicaid dental benefits for the general adult population.

Medicaid reimbursement rates are significantly lower than reimbursement rates provided by private insurers. levels and suggestions for more research in key understudied areas. These recommendations include the following:

Recommendation 1: Require state Medicaid programs to provide

adult dental benefits for people with I/DD through federal legislative mandate. States should have flexibility in implementing dental benefits to ensure they address the needs of their I/DD population. Evaluations of existing state programs

> should inform the design and the implementation of these benefits.

Recommendation 2:

If a requirement for extensive dental benefits is not legislated at the

federal level, states should add dental benefits to adults with I/DD to existing or new 1915(c), 1915(i) waivers, or 1115 demonstrations. States can refer to waivers in other states that extend dental coverage to adults with I/DD as a starting point or template to design their own programs. States should consider available data about and evaluations of these waiver programs to prioritize the types of dental services and target populations to include in their own waivers. States can use available data as guidance to maximize access to key, cost-effective dental services while balancing available funding.

Recommendation 3: Other barriers to oral health care must be addressed that could be funded through state Medicaid programs. Potential approaches include expanding the number of Medicaid providers with expertise in treating adults with I/DD (e.g., linking higher reimbursement rates to education about treatment of adults with I/DD) and addressing transportation barriers. Improved preventive daily oral care provided by caregivers can be supported through state Medicaid programs (e.g., providing oral health training to direct support professionals [DSPs]). Additionally, improving education and support for good oral hygiene for adults with I/DD and coordinating services between DD agencies and Medicaid providers may prevent more serious oral health issues and increase access to oral health care. These issues are addressed in more detail in chapter 6.

Recommendation 4: Improved transparency about managed care organization (MCO) reimbursement rates is needed to identify cost-effective reimbursement rates for Medicaid dental providers who treat adults with I/DD. States are increasingly turning to MCOs to provide health care and dental care with Medicaid funding. Most Medicaid beneficiaries receive health care through Medicaid MCOs. However, there is a lack of publicly available data about Medicaid reimbursement rates provided by Medicaid MCOs, which inhibits researchers' and policymakers' ability to assess reimbursement rates that would cost-effectively expand the pool of Medicaid dental providers who treat adults with I/DD.

Recommendation 5: More research is needed to pinpoint clear procedures and policy recommendations that would reduce the need for receipt of dental care in hospital operating rooms and therefore expand access to operating rooms. Many adults with serious I/DD receive basic dental care under general anesthesia in hospital operating rooms (ORs). Providing basic dental care in the OR is expensive. Further, adults with I/DD typically face long waiting lists to receive such care because of the shortage of available OR space for these procedures. This issue is described in greater detail in chapter 6.

Acronym Glossary

ABLE	Achieving a Better Life Experience
ACA	Affordable Care Act, short for the Patient Protection and Affordable Care Act signed into
	law in 2010
ADA	Americans with Disabilities Act or American Dental Association, depending on context
AHRQ	Agency for Healthcare Research and Quality
CDT	Code on Dental Procedures and Nomenclature
CHIP	Children's Health Insurance Program
CLASS	Community Living Assistance Services and Supports
CMS	Centers for Medicare and Medicaid Services
CODA	Commission on Dental Accreditation
COPD	Chronic Obstructive Pulmonary Disease
DD	Developmental Disability/Disabilities
DDD	Division of Developmental Disabilities
DSP	Direct Support Professional
ED	Emergency Department
EPSDT	Early and Periodic Screening, Diagnostic, and Treatment
FFS	Fee for Service
FMAP	Federal Medical Assistance Percentage
HCBS	Home- and Community-Based Services
HEADs UP	Healthcare Extension and Accessibility for Developmentally Disabled and Underserved
	Populations
HPI	Health Policy Institute
ICD	International Statistical Classification of Diseases and Related Health Problems
IDD or I/DD	Intellectual/Developmental Disabilities
IQ	Intellectual Quotient
KII	Key Informant Interview
MC	Managed Care
MCO	Managed Care Organization
MEPS	Medical Expenditure Panel Survey
MOA	Memorandum of Agreement
MOHPD	Medicaid Oral Health Policy Database
MOU	Memorandum of Understanding

MSDA	Medicaid, Medicare, and Children's Health Insurance Program (CHIP) Services Dental
	Association
NADP	National Association of Dental Plans
NASHP	National Academy for State Health Policy
NCD	National Council on Disability
NHIS	National Health Interview Survey
NIDCR	National Institute of Dental and Craniofacial Research
NJCDD	New Jersey Council on Developmental Disabilities
NTDC	Nontraumatic Dental Condition
OR	Operating Room
ROI	Return on Investment
SDF	Silver Diamine Fluoride
SMUP	Special Medically Underserved Population
T-MSIS	Transformed Medicaid Statistical Information System
WIC	Women, Infants, and Children program

The Surgeon General's Report on *Oral Health in America*, released twenty years ago, highlighted the poor oral health outcomes and barriers to obtaining adequate oral health care experienced by people with disabilities. This oral health disparity for people with disabilities remains true today.

Introduction

he Surgeon General's Report on *Oral Health in America*, released twenty years ago, highlighted the poor oral health outcomes and barriers to obtaining adequate oral health care experienced by people with disabilities.^{1,2} This oral health disparity for people with disabilities remains true today. People with intellectual and developmental disabilities (I/DD) are particularly vulnerable to poor oral health outcomes.³ According to numerous studies, they have poorer oral hygiene, increased prevalence of periodontal disease, higher rates of edentulism (tooth loss), and increased numbers of untreated dental caries (cavities) than the general population.⁴⁻⁶

One in four adults (approximately 63 million adults)⁷ in the United States has a disability,

Poor Oral Health Outcomes of Adults with I/DD

- Poorer oral hygiene;
- Increased prevalence of periodontal disease;
- Higher rates of edentulism (tooth loss); and
- Increased numbers of untreated dental caries (cavities) than the general population.

and approximately 7.3 million Americans have an I/DD.^{8,9} In this report, the term I/DD is used to encompass both intellectual and developmental disorders that typically manifest before the age of eighteen years and "uniquely affect the trajectory of the individual's physical, intellectual, and/or emotional development."¹⁰ An intellectual disability is often identified by an intellectual quotient (IQ) score of below seventy to seventy-five.¹¹ Conditions considered I/DDs include autism spectrum disorders, Down syndrome, fetal alcohol syndrome, and some forms of cerebral palsy, among others. While people with I/DD display a wide range of behaviors and functional abilities, I/DD is typically characterized by delays or limitations in development, intellectual learning skills, and adaptive behavior when compared to the general population.

Oral health is critical to overall physical and emotional well-being. Poor oral health is linked to multiple health conditions, including diabetes, hypertension, and other cardiovascular, endocrine, and respiratory diseases.¹² Oral pain can interfere with the functions of daily living, including eating (which, in turn, impacts diet and nutrition), sleeping, and conversing. Oral disease and dysfunction result in low selfesteem and altered speech and affect social interactions, appearance, and behavior—all of which are vitally important for people with I/DD.^{13,14} Because a significant proportion of people with I/DD may not be able to verbalize how disease impacts them, and untreated oral health problems may lead to or be an indicator for serious health issues, regular access to dental services and delivery of comprehensive oral health services are vital.

dental services and delivery of comprehensiveCare Act and Meanoral health services are vital.barriers to healthAdults with I/DD,Image: Care Act and Meanhowever, face substantialOral disease and dysfunctionbarriers to obtaining theoral health care servicesoral health care servicesImage: Care Act and Meanthey need.¹⁵ Peopleoral disease and dysfunctionwith disabilities have aImage: Care Act and Meangreater likelihood thanImage: Care Act and Meanthose without disabilitiesbehavior — all of which are vitallyimportant for people with I/DD.

Nearly 60 percent of people with

I/DD in the United States rely on

including dental care.

Medicaid for health care coverage,

delaying or forgoing necessary health care.¹⁶ Adults with I/DD are less likely to have private dental insurance and are more likely to delay or forgo dental care.¹⁷ People with I/DD face greater barriers finding dentists to provide treatment,

such as fillings, gum therapy, and extractions when necessary, than people with other types of disabilities.¹⁸ Many dentists do not treat

of being uninsured or

patients with I/DD, especially adults, because they feel unprepared to treat them.^{19,20} Further, patients with I/DD may have to travel long distances to find a qualified dental provider; a lack of transportation is a common reason people with I/DD have trouble finding a physician, despite Medicaid providing nonemergency medical transportation services.^{21,22}

The Role of Medicaid. In assessing oral health care and financing, for those with I/DD, it is crucial to examine Medicaid, the program

under which the majority of those with I/DD are enrolled and receive medical care—and, depending on the state—dental care. Nearly 60 percent of people with I/DD in the United States rely on Medicaid for health care coverage, including dental care.²³ And while the Affordable Care Act and Medicaid expansions have reduced barriers to health care for the general population

> of adults, adults with disabilities face ongoing disparities in access to health care.²⁴

Currently, Medicaid expends billions of dollars on dental services. In 2019, the United States spent

roughly \$143 billion on dental care every year, which represents approximately 4 percent of overall health care spending. About 11 percent of all dental expenditures were paid by the Centers for Medicare and Medicaid Services

> (CMS) programs, with 9.6 percent of dental expenditures attributed to Medicaid spending.²⁵ However, not all states provide Medicaid

coverage for routine or preventive dental services for adults with I/DD. While states are required to provide dental benefits to children enrolled in their Medicaid state plans, adult dental benefits in Medicaid are optional.^{26,27} Currently, twelve states provide emergency-only or no dental coverage at all for adults in their Medicaid programs. Some states that do not provide dental coverage for the general adult population in their Medicaid state plan have Medicaid 1915 home- and community-based and/or 1115 demonstration waivers that provide dental care to people with I/DD, but these are typically small programs that do not cover the states' entire adult population with I/DD.²⁸

Medicaid Reimbursement. Understanding the structure of Medicaid reimbursement for providers is important to this study's focus on costeffective dental care for adults with I/DD. Dentists participating in Medicaid may be reimbursed by a fee-for-service (FFS) method or by Medicaid managed care organizations (MCOs). In the FFS model, dentists receive payment directly from state Medicaid agencies for each service they provide to patients. The maximum fee for each service is set by the state Medicaid program, and it is provided in a fee schedule that is publicly available.

When services are delivered through Medicaid MCOs under contract with the state Medicaid program, dentists are reimbursed

in a different manner. In a managed care system, the state Medicaid program contracts with several MCOs to provide dental care to Medicaid beneficiaries. Each MCO is typically paid a capitated rate per enrolled member per month by the state Medicaid program. The MCO then negotiates a reimbursement rate with dentists who are contracted to provide care to the MCO plan participants. MCOs are not required to publicly disclose these negotiated reimbursement rates.²⁹ Reimbursements may vary by provider, type of patients, location within a state, and plan.

Some states deliver some Medicaid services through FFS and other services through MCOs. Furthermore, some state-MCO contracts are for a certain region of the state or a certain population. Therefore, depending on the patients seen and their different coverages, dentists may bill the Medicaid MCO at the contracted rate for some patients and the state Medicaid program at the FFS rate for other patients.³⁰

Managed care is used extensively to deliver Medicaid services nationwide; about 70 percent of all Medicaid beneficiaries currently receive health care through comprehensive managed care.^{31,32} People with disabilities are less likely to be enrolled in managed care than people without disabilities; however, states are increasingly including enrollees with complex needs in managed care.³³

There is lack of data about the reimbursement rates provided by Medicaid MCOs, which has an impact on the available

> research about reimbursement rates for dental care.³⁴ In states that provide preventive dental services, FFS rates are substantially lower

than reimbursement rates provided by private insurance companies.³⁵

Likely in part because of low reimbursement rates, 43 percent of general dentists participate in Medicaid or CHIP, further constraining the availability of dental services for people with I/DD who rely on Medicaid.^{36,37} About 73 percent of pediatric dentists, 56 percent of oral surgeons, and 53 percent of public health dentists participate in Medicaid or CHIP. A lower proportion of specialty dentists, like those in orthodontics (40 percent), endodontics (28 percent), and periodontics (25 percent) participate in Medicaid or CHIP. Additionally, younger dentists are more likely to participate in Medicaid than older dentists.

Currently, twelve states provide

coverage at all for adults in their

emergency-only or no dental

Medicaid programs.

Participation Rates Medicaid or CHIP

- 43 percent of general dentists
- 73 percent of pediatric dentists
- 56 percent of oral surgeons
- 53 percent of public health dentists
- 40 percent of orthodontists
- 28 percent of endodontists
- 25 percent of periodontists
- Younger dentists more likely to participate than older ones

Potential Cost Savings Through Provision of Preventive Dental Care. Without access

to preventive dental services, many Medicaid beneficiaries turn to the emergency department (ED) for dental care.

There are over two million ED visits for dental conditions annually, which total \$2.7 billion.³⁸ Medicaid is the most common payer for ED visits among adults, contributing 42.2 percent of

the payment for these visits.³⁹ The remainder of payments are covered through out-of-pocket payments or private insurers.

Medicaid is the most common payer for ED visits among adults, contributing 42.2 percent of the payment for these visits.

Further, prior studies have demonstrated a link between good oral health and reductions in the cost of treating chronic health conditions, such as diabetes and coronary disease.^{40,41} Thus, states could experience cost savings in their Medicaid programs if they provide accessible preventive dental care to Medicaid enrollees, and adults with I/DD in particular.

Medicaid Coverage and Potential Cost Reductions. Prior research has demonstrated the potential for cost savings of providing more extensive dental benefits in Medicaid. When Medicaid beneficiaries received comprehensive dental benefits, costly ED visits and hospital admissions for nontraumatic dental care decreased.⁴²⁻⁴⁵ These studies, however, primarily focus on the general adult population, not on people with I/DD. The exception is a recent Texas study that focused on people with disabilities.⁴⁶

Reimbursement Rates and Access to Dental Care. Prior research has shown that increasing physicians' Medicaid reimbursement rates led to an increase in access to health care among adult Medicaid enrollees.⁴⁷ And a study found that increasing Medicaid reimbursement rates

> for dentists led to an increase in children's receipt of dental care.⁴⁸ The literature review undertaken for this study

did not uncover any research on the relationship between Medicaid reimbursement rates and receipt of dental care among adults with I/DD. Furthermore, the literature review uncovered

> no research that linked reimbursement rates for Medicaid dental providers to reductions in costs for ED visits or treatment of chronic disease.

People with disabilities deserve equitable health care access and health outcomes. There are ongoing opportunities for improvement through careful review of Medicaid coverage and programmatic policies that can lead to improved outcomes and lower costs.⁴⁹

There are over two million ED visits for dental conditions annually, which total \$2.7 billion.

Chapter 1: Research Questions and Methodology

This report was motivated by an overarching question proposed by the National Council on Disability (NCD): "Should the Centers for Medicare and Medicaid Services [CMS] require state Medicaid agencies to implement Medicaid reimbursement and payment policies that promote access to dental care for adults with I/DD, and could that ultimately be a costeffective option over the long term?" To answer this question, a range of state- and federal-level Medicaid policies and programs and their effects need to be assessed.

To date, very little research has delved into the receipt of dental services among adults with I/DD on Medicaid.^{50,51} Further, no national studies have examined the relationship between states' policies regarding provision of dental coverage through Medicaid or Medicaid reimbursement rates and receipt of dental services among adults with I/DD. And as described in the Introduction, there is no publicly available data regarding reimbursement rates for Medicaid dental providers who provide services under an MCO contract.

Several research questions must be answered regarding barriers to the receipt of dental services, the status of states' Medicaid policy, the relationship between states' Medicaid policy and receipt of dental services, and the relationship between Medicaid reimbursement rates and receipt of preventive and emergency dental services. Specifically, this report addresses the following research questions:

Research Questions Addressed in Report

Barriers to Dental Care for Adults with I/DD

a. What are the key barriers to receipt of dental care among adults with I/DD who receive Medicaid?

Status of State Medicaid Policy and Dental Services

- b. How do states vary in the dental coverage they provide through Medicaid?
- c. What states expand dental coverage to patients with I/DD specifically through waiver programs?

(continued)

Research Questions Addressed in Report: continued

Receipt of Dental Services Among Adults with I/DD

d. Among adults with I/DD who receive Medicaid, what percentage receive preventive or routine dental services annually? (Henceforth, both preventive and routine dental services are referred to as "basic dental services.")

Impact and Costs of Medicaid Dental Benefits

- e. What is the relationship between states' Medicaid policies for dental services and the likelihood of receiving basic dental services among adults with I/DD? Are waiver programs associated with receipt of basic dental services among adults with I/DD?
- f. What is the relationship between reimbursement rates for Medicaid health care providers and receipt of health care among Medicaid beneficiaries?
- g. What is the relationship between states' Medicaid policy and receipt of dental care in the emergency room (ER)?
- h. What are the potential cost savings associated with providing Medicaid coverage for basic dental services for patients with I/DD?

Lessons Learned and Recommendations for Future Medicaid Dental Coverage

- i. What can be learned, and potentially adopted as useful policy, from states that have innovative oral health care approaches for people with I/DD?
- j. What changes to Medicaid could be recommended at the federal and state levels to increase access to dental health services?
- k. Should reimbursement rates for Medicaid dental providers be increased to improve access?

The Surgeon General's 2000 report on oral health care among people with disabilities noted the lack of available oral health and dental care data specific to the population with disabilities and urged for the equitable measurement, collection, and reporting of such information in the future.⁵² Data on oral health care for adults with I/DD remains difficult to obtain, even twenty years later. Thus, to comprehensively answer these research questions, NCD collected both qualitative and quantitative data from multiple sources. NCD hosted a virtual stakeholder meeting, conducted key informant interviews (KIIs), administered questionnaires to developmental disability (DD) agency leaders in all fifty states and Washington, DC, created a Medicaid Oral Health Policy Database (MOHPD), and analyzed Medicaid claims data from all fifty states, using CMS' Transformed Medicaid Statistical Information System (T-MSIS) data. T-MSIS is a data and systems component of CMS containing utilization and claims data on



Medicaid and the Children's Health Insurance Program (CHIP).

Research Methods Virtual Stakeholder Meeting

In November 2020, NCD held a virtual Zoom meeting with oral health practitioners, I/DD researchers, and advocates to introduce the study to key stakeholders and solicit their perspectives and advice on the study objectives and methods. Thirty-five individuals attended the summit, including four from NCD and five members of the research team, representing over twenty organizations. Attendees included self-advocates, dentists specializing in caring for people with I/DD, direct support professionals, oral health researchers, I/DD health and policy experts, and state Medicaid and DD agency administrators. The agenda and list of attendees are provided in Appendix A.

The research team solicited feedback on four topics through two rounds of small breakout groups, giving each attendee the opportunity to participate in discussions on two topics. These topics were (1) innovative state Medicaid policies, (2) analytic approaches to Medicaid claims data, (3) coordination between Medicaid and state DD agencies and innovative DD agency practices, and (4) coverage and reimbursement of oral health care for people with I/DD and other important considerations. Other topics discussed included the importance of and general barriers to oral health care for the adult I/DD population. Summit proceedings were recorded and transcribed, with key stakeholders cited in this report anonymously. Transcripts were reviewed

for themes as they related to the research questions and integrated experts' ideas on ways to improve access to care in this report.

Key Informant Interviews

Interviews were conducted with twenty-two KIIs between November 2020 and July 2021. Subject matter experts were identified during the discussions at the virtual stakeholder meeting, through KIIs, and via research. The goals of the KIIs were to (1) explore and learn about promising practices in oral health and state policy and (2) collect recommendations from key experts about approaches to improving oral health for adults with I/DD, including opportunities within Medicaid policy. The specific questions asked in the KIIs were tailored to the expertise of the key informant but focused on the best use of Medicaid funding to improve access to dental services and promote oral and overall health. Each interviewee offered insights on other research questions for which they had professional experience and knowledge. Notes from each interview were reviewed, themes were identified as they relate to research questions, and findings were categorized by theme. This report integrates the learnings from these interviews.

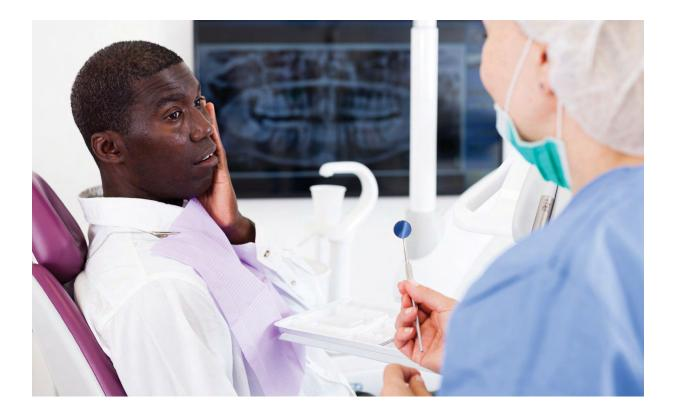
Questionnaire of Directors of State Developmental Disabilities Agencies

A questionnaire was sent to DD agency leaders in all fifty states and Washington, DC. The purpose of the questionnaire was to identify any unique or innovative strategies employed by state DD agencies in their provision of oral health services for adults with I/DD, including how they coordinate with their state's Medicaid agency. The findings helped reveal current practices and potential recommendations for future policy that could benefit adults with I/DD. The questionnaire was further reviewed by a state DD agency leader and leaders at the National Association of State Directors of Developmental Disabilities. The questionnaire was tailored to reflect the level of Medicaid oral health benefits (none, emergency only, limited, or extensive) offered by the state of the respondent, as classified in prior research produced by the National Academy for State Health Policy (NASHP).⁵³ (This classification is captured within the aforementioned fifty-state/Washington, DC, MOHPD, described in the next section.) The questionnaire was administered on the secure Qualtrics online platform.

The questionnaire asked directors how they coordinate health care services for adults with I/DD with the state Medicaid program and how they educate people served by their agency about additional oral health services, if applicable, outside of the general dental benefits their state Medicaid program offers. The questionnaire requested a description of any additional oral health-related services and activities for adults with I/DD outside of Medicaid, if applicable. Additionally, the questionnaire asked about the inclusion of consumers or patient advocates in agency meetings, and their perspectives on the main barriers to oral health care for adults with I/DD in their state. Nonrespondents were contacted multiple times by phone and by email. Twenty-eight leaders of state DD agencies completed questionnaires. The full questionnaire is available in Appendix B.

Medicaid Oral Health Policy Database (MOHPD)

The MOHPD contains the most recently available information about key Medicaid policy dimensions related to oral health for each state's Medicaid program. The data spans the years



2015-2021, depending on data availability. The term *dimension* is used to describe a specific aspect of a state Medicaid program that is variable, in other words, subject to state policy choices and not federally mandated, or those that vary across states (e.g., a state's Federal Medical Assistance Percentage [FMAP] rates). Dimensions were deemed salient for inclusion through KIIs, literature scan, and public availability of relevant information in a usable format. The dimensions include the level of Medicaid dental benefits for the general adult population as classified by the NASHP, state waivers that cover dental access specifically for people with I/DD, state FMAP levels, the fee schedules for key adult preventive oral health services, as well as other salient dimensions.⁵⁴ The full explanation of dimensions and sources is provided in Appendix C.

The MOHPD was analyzed to answer the research questions, and it was merged with the T-MSIS data to assess the relationship between current state Medicaid policies and receipt of dental services, described in more detail next.

T-MSIS Data Analysis

NCD undertook an analysis of the T-MSIS data set, which contains the state Medicaid claims data available for all Medicaid beneficiaries, through CMS. NCD received a sample of over 800,000 adults with I/DD who had a Medicaid claim in 2018, the most recent year of data available at the time of the data request. Each Medicaid claim in T-MSIS data is linked to a unique beneficiary ID to track the services each beneficiary received that were paid for by Medicaid. This data was used to assess receipt of dental services, location of receipt of that care, and the association between state Medicaid policies and reimbursement rates and receipt of preventive oral health care, utilization of EDs for dental care, and the cost to states of providing oral health care to adults with I/DD. Because T-MSIS data is limited to Medicaid claims that were paid for by the Medicaid program, receipt of services does not include services that were paid for by other insurers or were received through charity programs. For ease of writing, the term receipt of dental services is used throughout the remainder of the report. Reimbursement rates in T-MSIS reflect FFS payments only, as described earlier, because MCOs do not consistently report to state Medicaid agencies about the fees that are paid to providers for services rendered, and reimbursements provided by MCOs are not included in the T-MSIS data.55

Adults with I/DD in the T-MSIS were identified by whether they had a diagnosis code, displayed in Appendix D, in their 2018 Medicaid claims data, which is associated with an I/DD. CMS identified 1,134,264 beneficiaries with I/DD who received Medicaid in 2018. Appendix E provides more detail about the sample. The first column in Appendix E provides the sample size by state of adults with I/DD. The second column provides the total number of adults with I/DD in each state who receive Medicaid, as identified by CMS based on the diagnosis codes. The third column provides the percentage of adults with I/DD in the sample in each state. The fourth column provides the percentage of Medicaid beneficiaries in each state who had an I/DD.

A representative sample of claims records for adults with I/DD was randomly selected within each state. The analytic sample used in this report represents 73 percent of adults identified with I/DD who receive Medicaid across the nation in 2018. For twenty-five states (Alabama, Alaska, Arkansas, Colorado, Delaware, Hawaii, Idaho, Iowa, Kansas, Maine, Mississippi, Montana, Nebraska, Nevada, New Hampshire, New Mexico, North Dakota, Oklahoma, Oregon, Rhode Island, South Dakota, Utah, Vermont, West Virginia, Wyoming) and the District of Columbia, the sample includes all (100 percent) adults with I/DD who received Medicaid in that state.⁵⁶ On average, based on these data, 2.5 percent of Medicaid beneficiaries have an I/DD diagnosis; however, that percentage varies widely by state, from a low of 1 percent in Colorado to a high of 11 percent in Wyoming. It is possible that some adults with I/DD were not identified as having an I/DD because their I/DD diagnosis was not included in their Medicaid claims.

Chapter 2: Barriers to Oral Health Care for Adults with I/DD

ignificant strides have been made toward expanding access to oral health care and raising awareness about and addressing barriers to care for people with I/DD. New standards and policies are being considered in or adopted by state and federal legislative bodies for dental education and dental practice. The federal Action for Dental Health Act was signed into law on December 11, 2018, which signified a need to improve access to oral health care for older adults and those with disabilities, among other underserved populations.⁵⁷ This bipartisan legislation, which authorizes close to \$32 million in spending annually from FY 2018 to FY 2022,58 amends the Public Health Service Act to fund organizations to improve oral health education and dental disease prevention, facilitate the establishment of dental homes for children and adults, and implement initiatives⁵⁹ that reduce ED visits for certain dental services.60

Also in 2018, following NCD's recommendation, the American Dental Association (ADA) revised its Code of Professional Conduct to state that a patient cannot be denied treatment based on their disability status alone.⁶¹ Because the ADA code of conduct is often used as the basis for state laws and regulations, this change had a ripple effect on dental practices. In 2019, the Commission on Dental Accreditation (CODA), at the recommendation of NCD,⁶² revised its standards to require graduating dental students, dental hygienists, and other oral health professionals to be competent in managing the treatment of people with I/DD and other disabilities. The aim of this revision is to better prepare a workforce that is comfortable with and trained to provide care to those with disabilities.

Finally, in 2020, ADA's Code on Dental Procedures and Nomenclature, or Current Dental Terminology (CDT) included codes for dental case management for patients with special needs.⁶³ The CDT is a standardized set of procedural codes for oral health services produced by the ADA and used in all fifty states and Washington, DC, to achieve "uniformity, consistency and specificity in accurately documenting dental treatment."⁶⁴ These codes allow dental care providers to bill for the additional and important work of ensuring coordination of care for patients with special needs.

Despite these efforts to raise awareness of, and address, barriers to dental care for adults with I/DD, barriers remain. The summit attendees for this report, state DD agency leaders, and key informants all uniformly described multiple ongoing barriers to receiving oral health care. Nearly all the key informant interview interviewees and the summit participants agreed

Recent Significant Disability Policy Developments in the Dental Profession

- 2018 Action for Dental Health Act signed into law.
- 2018 American Dental Association (ADA) revised its Code of Professional Conduct to state that a patient cannot be denied treatment based on their disability status alone.
- 2019 Commission on Dental Accreditation revised its standards to require graduating dental students, dental hygienists, and other oral health professionals to be competent in managing the treatment of people with I/DD and other disabilities.
- 2020 ADA's Code on Dental Procedures and Nomenclature, or Current Dental Terminology included codes for dental case management for patients with special needs.

that increasing access to dental care for adults with I/DD was essential for improving quality of life for this population, especially regarding socialization and employment opportunities. They additionally confirmed many barriers described in the research literature that adults with I/DD face in accessing oral health care. Five main categories of systemic barriers and challenges emerged: lack of adult Medicaid dental coverage, lack of providers who accept Medicaid, lack of trained providers, difficulty in providing for specialized care needs, and transportation. (See Appendix F for detailed descriptions of the DD questionnaire responses about these barriers.) (1) Lack of adult Medicaid dental coverage: The lack of standardized Medicaid coverage for preventive services critical to serving this population, like silver diamine fluoride (SDF) application and use of nitrous oxide, limits dental care for adults with I/DD across states. Six DD questionnaire respondents and two key informants mentioned this as a barrier.

(2) Lack of providers who accept Medicaid: There is a lack of dental providers who serve Medicaid patients, due not only to the lack of training, but likely compounded by low Medicaid reimbursement rates. Medicaid FFS reimbursement rates are lower than those for private insurers.⁶⁵ As described in chapter 1, one study indicated that increasing the Medicaid reimbursement rates increased receipt of preventive dental care for children who are Medicaid beneficiaries.⁶⁶ Two prior studies, using rigorous quasi-experimental designs, demonstrated increases in access to medical care associated with higher reimbursement rates. The first of these studies demonstrated that increased Medicaid reimbursement, through both FFS and states' capitation rates⁶⁷ to managed care organizations, which were required under the Patient Protection and Affordable Care Act mandates, for certain nondental health services, led to decreases in patients' reports of physicians not accepting Medicaid beneficiaries, increases in utilization of care, and improvements in self-reported health.⁶⁸ The second study found that when this mandated rate increase expired in 2016, primary care appointment availability decreased for new Medicaid patients in the states that allowed their rates to decrease.69

While summit attendees cited low Medicaid reimbursement as a barrier to care, several attendees and key informants who



were interviewed mentioned that higher reimbursement does not necessarily lead to more dentists being willing to serve the I/DD population. Demonstrating this, nine DD questionnaire respondents cited a lack of providers who take Medicaid, while only four mentioned low reimbursement rates as barriers to care.

(3) *Training and education*: There is a lack of provider training and education and stigma associated with serving the I/DD population. Oral health care providers, particularly those who graduated before CODA revised its standards to include training on the management of the treatment of patients with disabilities, may be unaware of the unique needs of the I/DD population. They can find it difficult to spend the extra time and patience needed to care for patients with I/DD. Thirteen respondents to the DD questionnaire and three key informants cited a lack of trained providers and/or stigma about treating people with disabilities as a barrier to oral health care.

(4) Difficulties in accessing operating rooms (ORs) in hospitals for oral health procedures and providing specialized care: Adults with serious I/DDs may require general anesthesia to receive preventive oral health care because

Barriers to Oral Health for Adults with I/DD

- Lack of adult Medicaid dental coverage
- Lack of providers who accept Medicaid
- Lack of trained providers
- Difficulty in providing for specialized care needs
- Transportation

they cannot tolerate dental care otherwise. Thus, they must receive oral health care in a hospital setting or in outpatient dental surgery settings. Ten DD respondents mentioned an inability to provide specialized care as a barrier to oral health access. Research on access to oral health care for Medicaid enrollees with I/DD in California indicates that lack of access to general anesthesia for the dental care of patients with I/DD results from a lack of facilities that offer this service and accept Medicaid and hospitals' prioritization of other surgeries over dental services in the OR.⁷⁰ Chapter 6 of this report addresses this issue in greater detail.

(5) *Transportation*: Even when a patient can locate a dentist who is willing to treat them, they may face barriers arranging transportation to the appointment or must drive long distances for dental care. Two DD questionnaire respondents cited transportation as a barrier to care, while four key informants mentioned the lack of providers and transportation as a barrier.

Chapter 3: The Role of Medicaid in Providing Dental Services for Adults with I/DD

edicaid is a state-administered program that is supported by both state and federal funding. Each state agency has the authority to determine the structure of the program that best aligns with the needs and resources of its state population, as long as the state program complies with federal statutes and regulations. Although states are required to make dental care available to children and adolescents under age twenty-one years enrolled in Medicaid via the Early and Periodic Screening, Diagnostic,

and Treatment (EPSDT) benefit, there is not a comparable mandate for adult dental benefits in Medicaid. As such, there is significant variation in Medicaid programs from state to state in terms of both eligibility

Among the general population of adults, those who live in states without an adult dental benefit in Medicaid are more likely to report that life is often "less satisfying due to the condition of mouth and teeth."

criteria and the covered services for adult dental benefits, which range from being nonexistent to extensive.⁷¹ Among the general population of adults, those who live in states without an adult dental benefit in Medicaid are more likely to report that life is often "less satisfying due to the condition of mouth and teeth."⁷² Studies have shown that access to adult Medicaid dental benefits increases the probability of a dental visit within twelve months, underscoring the importance of access to dental care through Medicaid.^{73,74}

The NASHP categorized states' adult dental benefits in Medicaid in July 2021 as no coverage, emergency only, limited, and extensive.⁷⁵ Twenty-three states and Washington, DC, provide extensive dental benefits for adults, with spending caps of at least \$1,000 per person per year and coverage for diagnostic, preventive, and major restorative dental services. Fourteen states

> provide limited adult dental benefits with lower annual spending caps and coverage for diagnostic, preventive, and minor diagnostic dental services. Nine cover only emergency dental care for relief of

pain or infection in emergency situations. Three states do not offer any adult dental services (see Table 1). Variation in state Medicaid policy provides opportunities for studying the impact of these variations on receipt of dental care (see Appendix C and MOHPD). This classification system is used for this study and included in the MOHPD created for this study (see chapter 1).

Each state also has a distinct DDs services agency serving adults with DDs in the state.

Table 1: Number of States' MedicaidPrograms Offering Different Levels ofDental Benefits for the General AdultPopulation, 202176

Level of Dental Benefits	Number of States
No coverage	3
Emergency only	9
Limited	15
Extensive	24

Many state Medicaid agencies, in conjunction with state DD agencies, administer 1915(c) home- and community-based services Medicaid waivers, some of which include provisions for dental care for adults with intellectual and developmental disabilities (I/DD; see Appendix C and MOHPD). The 1915(c) waivers are dependent on funding, serving a limited number of people every year, and include specific target groups. Waiver enrollees must have met eligibility requirements for 1915(c) waivers, which means that not all adults with I/DD on Medicaid have access to dental benefits under these waivers. Additionally, some states have implemented section 1115 demonstrations that include an adult dental benefit.

Table 2 displays the states with and without waivers, in 2018, among states that provide no or emergency-only dental coverage through Medicaid. Both 1915 waivers and 1115 waivers are included in the table. Data from 2018 is displayed to align with the year of T-MSIS data used for this study. Seven of these states provided dental coverage for adults with I/DD through 1915 and/or 1115 waivers. People with I/DD in the states with Medicaid waivers (Table 2)

Table 2: States with 1915 Waiver or 1115 Demonstration Coverage of DentalBenefits for Adults with I/DD, in 2018, Among States with No or Emergency-Only Medicaid Dental Benefits for the General Adult Population⁷⁷

State	Level of Dental Coverage for General Adult Population	Waiver Coverage of Dental Benefits for Adults with I/DD
Alabama	No coverage	Ν
Arizona	Emergency only	Y
Florida	Emergency only	Y
Georgia	Emergency only	Y
Hawaii	Emergency only	Ν
Maryland	No coverage	Ν
Nevada	Emergency only	Ν
New Hampshire	Emergency only	Ν
Oklahoma	Emergency only	Y
Tennessee	No coverage	Y
Texas	Emergency only	Y
Utah	Emergency only	Y

may be able to access Medicaid-covered dental care (if they fulfill waiver requirements and are enrolled in the waiver program), even though the Medicaid state plan does not cover basic dental care.

Adding further complexity to understanding state Medicaid programs, states set the reimbursement rates for medical and dental services for benefits under an FFS payment system, as described in the Introduction. According to the 2019 questionnaires conducted by Medicaid, Medicare, CHIP Services Dental Association, twenty-seven states delivered their Medicaid programs. Close to 70 percent of Medicaid enrollees nationwide are enrolled in managed care programs,⁸⁰ and 44 percent of Medicaid beneficiaries with disabilities were enrolled in managed care limited-benefit plans in 2018, which include dental benefits in many states.⁸¹ Reimbursement rates under managed care systems may differ from Medicaid FFS fee schedules. Reimbursement rates under managed care plans are not required to be publicly available.⁸²

State fee schedules are the Medicaid FFS maximum reimbursement rates to health care

Medicaid dental services through FFS, and twenty-four states and Washington, DC, delivered Medicaid dental services through both FFS and managed care systems. These

On average, for adult dental services, FFS rates are only 37 percent of those charged by dentists and 46 percent of private dental insurance reimbursement. providers or suppliers. These are made publicly available by Medicaid agencies in each state. One 2016 study from the American Dental Association compared Medicaid

delivery models characterize adults' and children's access to dental services under Medicaid.⁷⁸ Under FFS, states directly pay providers for each covered service, while in managed care systems, the state pays a capitated fee per person enrolled in the plan to the MCO that delivers covered services. In a mixed system, states may contract with MCOs to deliver benefits to a certain population or provide specific services.⁷⁹ In key informant interviews, several stakeholders noted that states are moving toward more managed care delivery systems for FFS reimbursement rates for child and adult dental care services across states, additionally comparing them to private insurance reimbursement rates and the rates providers charge for these same services. The study found considerable variation in FFS rates for dental care across states and, overall, found Medicaid FFS reimbursement rates to be low. On average, for adult dental services, FFS rates are only 37 percent of those charged by dentists and 46 percent of private dental insurance reimbursement.⁸³

Chapter 4: Analysis of State Medicaid Dental Coverage, Medicaid Reimbursement Rates, and Receipt of Oral Health Care Among Adults with I/DD

his chapter presents the results of the T-MSIS data analysis. NCD merged the Medicaid Oral Health Policy Database created for this study (see chapter 1) with the T-MSIS Medicaid claims data by the state of residence of the Medicaid beneficiary. The analysis was restricted to adults with I/DD, as identified by an I/DD diagnosis in the T-MSIS data. As noted in chapter 1, the T-MSIS analysis uses data from 2018, the most recent year available at the time of the T-MSIS data request.

NCD used three key pieces of data in the analysis: (1) Code on Dental Procedures and Nomenclature (CDT) codes to identify the dental care services that the beneficiary received in 2018; (2) an indicator of whether dental services were received in the emergency department (ED); and (3) International Statistical Classification of Diseases and Related Health Problems, Tenth Revision (ICD-10) codes to identify diagnoses. The first two variables are available for all medical or dental services that the beneficiary received in 2018. The *ICD-10* codes are available for services provided in hospitals, EDs, and ambulatory/urgent care centers. NCD presents state- and nationallevel analyses to address the research questions. The state data was weighted, based on the sampling design, to estimate an average across the nation. NCD then identified relationships between variables that are statistically significant.

Throughout the report, the shorthand "receipt of dental services" is used to mean receipt of dental services that were paid for by Medicaid. It is important to note that while the T-MSIS data includes only services that are paid by Medicaid, a Medicaid beneficiary may receive services that are not included in the T-MSIS data. The T-MSIS data does not include noncovered services or denied claims; therefore, it is possible for a Medicaid beneficiary to receive services through a federally qualified health clinic that did not submit a claim for noncovered services. Furthermore, if a Medicaid beneficiary received services through a charity (e.g., a Special Olympics dental clinic) or received services that were paid out-of-pocket or through another insurance plan, these services would not be included in the T-MSIS data. The estimates in this report may not include all dental services that an adult with I/DD received in 2018.

This chapter presents the following analyses for adults with I/DD: (1) the percentage of adults with I/DD who receive basic dental care by state; (2) the relationship between state Medicaid coverage of dental services and receipt of basic dental care; (3) the relationship between state Medicaid waivers that cover dental services and receipt of dental care in the ED; and (4) the potential return on investment (ROI) of expanding cost of expanding coverage relative to potential savings as a consequence of decreased ED use and reductions in cost of treatment of chronic diseases. *Receipt of Basic Oral Health Care Among Adults with I/DD.* First, NCD examined the

dental care to adults with I/DD in states that do

not currently do so, including estimates of the

Adults with I/DD. First, NCD examined the percentage of adults with I/DD who received basic oral health services by state in 2018. NCD

then identified basic oral health services by CDT codes.⁸⁴ Basic dental services, as defined by CDT codes, were provided in four settings: ambulatory/urgent care,

inpatient hospital setting, ED, or "other setting." For this analysis, the focus was on basic dental services provided in "other settings," which were likely dentists' offices, capturing the type

of dental care that is the focus of this report. Adults with I/DD may also receive basic dental care in an inpatient hospital or ambulatory care setting; however,

some inpatient care may reflect admittance to the hospital after an ED visit for an oral health emergency, and some care provided in ambulatory or urgent care settings may reflect care resulting from an emergency. Thus, NCD focused on basic care offered in "other settings" in this section.⁸⁵

These percentages ranged widely by state, with a low of 5 percent in Utah and a high of 71 percent in the District of Columbia (Table 3). This national average of 24 percent matches prior estimates of use of dental benefits by Medicaid beneficiaries who live in states with extensive benefits.⁸⁶

Number of Adults with I/DD by State Policy. Table 4 shows the number of adults with I/DD who live in states by the state Medicaid dental policy. NCD used the categorization of dental policies created by the NASHP described in chapter 3. Approximately three-quarters of adults with I/DD who receive Medicaid live

On average, 24 percent of adult Medicaid beneficiaries with I/DD nationwide received basic dental services during 2018.

23 percent (over 250,000 adults with

I/DD who receive Medicaid) live in

states with either emergency-only

or no coverage.

in states with either extensive or limited adult dental benefits. However, 23 percent (over 250,000 adults with I/DD who receive Medicaid) live in states

with either emergency-only or no coverage. In Tables 5 to 7, NCD calculated the cost and ROI of providing basic dental care for adults with I/DD in those states.

> State Medicaid Policy and Receipt of Preventive Care. NCD examined the likelihood of receiving basic dental care among adults with I/DD by the Medicaid

policy for basic dental care of the state in 2018 in which they lived. The categorization of dental policies in 2018 was used to match the T-MSIS data. As shown in Figure 1, NCD found a strong association between states' Medicaid policies and receipt of dental care. Adults with I/DD were over three times as likely to receive basic dental care if they lived in a state with extensive or limited Medicaid dental coverage, relative to states with no coverage, and 1.5 times as likely to receive

Table 3: Percentage of Adults with I/DD Who Received Basic Dental Care,by State, 201887

State	Percentage (%)	State	Percentage (%)
Alabama	5	Montana	56
Alaska	49	Nebraska	59
Arizona	25	Nevada	22
Arkansas	27	New Hampshire	14
California	27	New Jersey	48
Colorado	44	New Mexico	53
Connecticut	48	NewYork	22
Delaware	8	North Carolina	48
District of Columbia	71	North Dakota	64
Florida	27	Ohio	38
Georgia	17	Oklahoma	33
Hawaii	8	Oregon	48
ldaho	48	Pennsylvania	36
Illinois	25	Rhode Island	48
Indiana	55	South Carolina	42
lowa	56	South Dakota	71
Kansas	36	Tennessee	26
Kentucky	40	Texas	21
Louisiana	8	Utah	5
Maine	17	Vermont	56
Maryland	14	Virginia	6
Massachusetts	57	Washington	43
Michigan	30	West Virginia	14
Minnesota	54	Wisconsin	41
Mississippi	21	Wyoming	40
Missouri	29	National average (weighted)	24

basic dental care, relative to states with emergency-only coverage. This relationship was statistically significant. Furthermore, Figure 2 demonstrates that the higher levels of receipt of basic dental care in the emergency-only states, relative to the no-coverage states, are likely a consequence of waiver programs in the emergency-only states that provide dental services for some people with I/DD in those states.

 Table 4: Number and Percentage of Adults with I/DD by State Medicaid Benefits

 for the General Adult Population, 2018^{88,89}

	Population	Percentage (%)
Extensive	567,692	50
Limited	305,625	27
Emergency only	222,857	20
No coverage	38,090	3
Total	1,134,264	100

Table 5: Estimated Total Cost and States' Share of Total Cost to Provide Extensive Dental Coverage to Adults with I/DD, in States with Emergency or No Coverage

State	Total Cost	Cost to State
Alabama	\$2,290,420	\$628,033
Arizona	\$1,428,287	\$428,343
Florida	\$1,632,161	\$620,874
Georgia	\$2,549,957	\$840,721
Hawaii	\$579,963	\$272,466
Maryland	\$2,574,349	\$1,287,175
Nevada	\$616,038	\$226,086
New Hampshire	\$821,700	\$410,850
Oklahoma	\$162,916	\$52,150
Tennessee	\$1,252,377	\$424,556
Texas	\$4,716,186	\$1,801,111
Utah	\$969,234	\$314,807
Total	\$19,593,588	\$7,307,172

The analysis shows a clear trend. The more extensive the dental coverage provided by the state Medicaid program, the greater the likelihood that adults with I/DD would receive preventive dental services paid for by Medicaid. Chapter 5 describes the implications of these results for Medicaid policy reform. It is important to note, however, that even in states with extensive dental benefits, two-thirds of adults with I/DD and who have Medicaid still do not receive basic dental care, paid for by Medicaid, as shown in Figure 1. This likely reflects the many barriers to dental care faced by people with I/DD, as described in chapter 2. Table 6: Estimated Total Cost Reductions and States' Share of Total SavingsResulting from Providing Basic Dental Coverage to Adults with I/DD, in Stateswith Emergency-Only or No Coverage

State	Total Cost Savings	Cost Savings to State
Alabama	\$3,475,205	\$952,901
Arizona	\$1,619,792	\$485,776
Florida	\$2,130,424	\$810,413
Georgia	\$3,735,944	\$1,231,741
Hawaii	\$649,142	\$304,967
Maryland	\$4,233,956	\$2,116,978
Nevada	\$700,984	\$350,492
New Hampshire	\$770,919	\$282,927
Oklahoma	\$210,330	\$67,327
Tennessee	\$1,626,656	\$551,436
Texas	\$6,511,649	\$2,486,799
Utah	\$1,615,682	\$524,773
Total	\$27,280,683	\$10,166,530

Table 7: Total Return on Investment and Return on Investment by Stateof Providing Basic Dental Coverage in States that Currently Have No orEmergency-Only Medicaid Dental Coverage for Adults with I/DD

State	Total Return on Investment (Cost – Cost Reduction)	Share of ROI for States
Alabama	\$1,184,785	\$324,868
Arizona	\$191,505	\$57,432
Florida	\$498,263	\$189,539
Georgia	\$1,185,988	\$391,020
Hawaii	\$69,180	\$32,501
Maryland	\$1,659,606	\$829,803
Nevada	(\$120,716)	(\$60,358)
New Hampshire	\$154,881	\$56,841
Oklahoma	\$47,414	\$15,177
Tennessee	\$374,279	\$126,881
Texas	\$1,795,463	\$685,687
Utah	\$646,448	\$209,966
Total	\$7,687,095	\$2,859,358

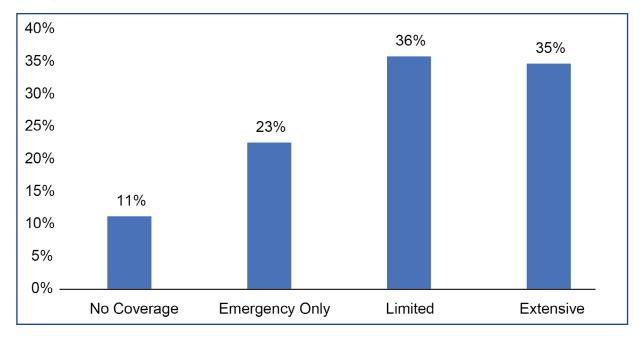
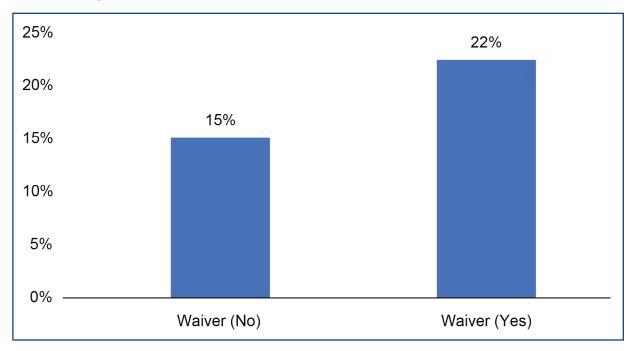


Figure 1. Percentage of Adults with I/DD Receiving Basic Dental Care, by State Policy Context, 2018⁹⁰

Figure 2. Percentage of Adults with I/DD Receiving Basic Dental Care in States with No or Emergency-Only Medicaid Dental Care, by Whether the State Has a Waiver Program⁹¹



1915 Waivers and 1115 Demonstrations and Receipt of Preventive Services. Adults with I/DD who live in states with 1915 waivers or 1115 demonstrations that cover dental care for adults with I/DD, as shown in Table 2, were 47 percent more likely to receive basic dental services (Figure 2) relative to states without waivers. This analysis

was limited to the states that either have no coverage or emergencyonly coverage, in 2018, because adults in these states do not otherwise have access to Medicaid

coverage for basic dental services, except through waivers. Some of the waivers in these states provide extensive coverage for dental services; however, they typically do not cover the entire population of adults with I/DD in the state. This likely explains why waivers are associated

with a 47 percent increase in receipt of dental services, compared to the larger increase in receipt of basic dental services that more expansive Medicaid benefits provide (Figure 1).

Six of the seven states with waivers provide emergency-

only dental coverage for the general adult population. Only one of the seven states with waivers provides no dental coverage for the general adult population (see Appendix C for more information about the methodological approach to reviewing and classifying state

Medicaid waivers for dental services for the I/DD population are associated with the higher receipt of basic dental care among adults with I/DD in states with emergencyonly dental coverage . . ., relative to adults in states with no dental coverage.

[E]ven in states with extensive

paid for by Medicaid . . .

dental benefits, two-thirds of adults

still do not receive basic dental care,

with I/DD and who have Medicaid

1915 waivers and 1115 demonstrations). Thus, this analysis suggests that Medicaid waivers for dental services for the I/DD population are associated with the higher receipt of basic dental care among adults with I/DD in states with emergency-only dental coverage (Figure 1), relative to adults in states with no dental

coverage.

Reimbursement Rates and Receipt of Dental Care. As described in the Introduction, prior research has shown that increased Medicaid rates led to increases

in receipt of dental care among child Medicaid beneficiaries and medical care among the general adult population of Medicaid beneficiaries.⁹² These studies examined the effects of policies that raised Medicaid rates on changes in receipt of health care among Medicaid beneficiaries.

> Because of data limitations, the T-MSIS data could not be used to measure the effects of reimbursement rates on the receipt of dental care among the adult I/DD population. The T-MSIS data does not include payment for services provided by Medicaid MCOs. As

mentioned in the Introduction, MCOs are not required to make their reimbursement rates public.⁹³ The MOHPD provides fee schedules for states with Medicaid dental benefits. As described in the Introduction, fee schedules are the maximum payment a Medicaid provider can receive through FFS payment from the state Medicaid agency. The MOHPD also provides, when available, separate fee schedules or increased rates for dental services through waiver programs, for people with I/DD, relative (Figure 3). The sample was restricted to adults with I/DD who received some dental care in 2018, and *receipt of dental care* in the ED was defined as care for nontraumatic dental conditions provided in the ED, based on *ICD-10* codes.⁹⁴

to the general adult population. There is no systematic data source available for these separate fee schedules for waiver programs or the I/DD population. Dental fee schedules for the general adult

NCD found that in states that provide no dental coverage in their Medicaid plans, a significantly higher proportion of dental care was provided in the [emergency department]. NCD found that in states that provide no dental coverage in their Medicaid plans, a significantly higher proportion of dental care was provided in the ED. Thus, although these states provide

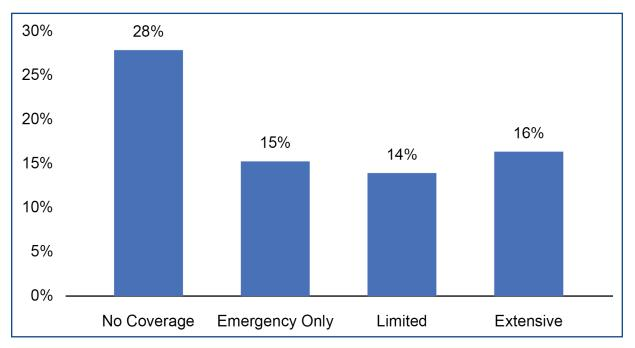
less dental care overall, more of that dental care takes place in a more costly environment of the ED.

Potential Cost. In this analysis, NCD first estimated the cost to federal and state

population are not available for states with no Medicaid adult dental coverage.

Receipt of Dental Care in the ED. NCD examined the percentage of dental care that was received in the ED by state Medicaid policy environment

Figure 3. Percentage of Adults with I/DD Who Received Dental Services in the ED, Among Adults with I/DD who Received Dental Services, by State Policy Context, 2018⁹⁵



governments of expanding Medicaid to include basic dental services for adults with I/DD in states that do not currently do so. NCD then analyzed the expected savings and the ROI to federal and state governments of providing this dental coverage to adults with I/DD.

To estimate the costs of providing dental benefits to adults with I/DD living in states that currently provide no or emergency-only dental benefits, NCD multiplied the per person/per year cost of dental care by the estimated increase in the number of adults with I/DD who would access basic dental care, if states changed their Medicaid policy. More specifically, the annual additional costs to states were derived using the following equation:

Annual additional costs to states = Ann est cost/ person * [EN – CN] * (1–FMAP)

where

EN is the expected number of adults in a state that would receive basic dental care under a more comprehensive dental plan = [Number of adults with I/DD in a state] * 35 percent⁹⁶

CN is the current number of adults who receive basic dental care in a state⁹⁷

Ann est cost/person is the estimated annual cost of providing dental care/per person/per year under a plan that covers basic dental care. This estimate comes from the cost of providing basic dental benefits specifically for adults with developmental disabilities through a recent state waiver program that covers basic dental services.⁹⁸ NCD adjusted this figure for annual inflation and state variation in the cost of providing dental services.⁹⁹

FMAP is the Federal Medical Assistance Percentage, the percentage of Medicaid costs that the Federal Government pays each state; 1-FMAP is the percentage of Medicaid costs paid by the state. These rates are provided in the MOHPD created for this project and vary by state.

Table 5 provides an estimate of the expected cost to states of providing extensive dental benefits (a term we use interchangeably with "basic dental coverage") to adults with I/DD in states that currently provide no or emergencyonly dental care. The total cost is estimated to be \$19.6 million. The total cost to states would be \$7.3 million. The cost to the Federal Government would be about \$12.3 million [Total Cost – State Share of Cost].

Potential Cost Reduction. Receiving preventive dental care can lead to cost reductions through reduced use of the ED, and resulting hospital admittance, for nontraumatic dental injuries. Improved oral health is also associated with reductions in chronic conditions and lower costs of treating chronic conditions. The Centers for Disease Control and Prevention's 2019 umbrella review, 100 which is a comprehensive assessment of rigorous scientific studies,¹⁰¹ identified diabetes, cardiovascular disease, cerebrovascular disease, chronic obstructive pulmonary disorder (COPD), dementia, psoriasis, and lung cancer as health conditions most closely associated with preventable oral health conditions. Furthermore, an analysis by the National Association of Dental Plans (NADP) indicates that medical costs for Medicaid beneficiaries who have access to dental benefits were lower for ten chronic conditions (coronary heart disease, diabetes, high blood pressure, heart attack, stroke, angina, other heart disease, cancer, high cholesterol, and asthma).102

Health Conditions Most Closely Associated with Preventable Oral Health Conditions

- Diabetes
- Cardiovascular disease
- Cerebrovascular disease
- Chronic obstructive pulmonary disorder (COPD)
- Dementia
- Psoriasis
- Lung cancer

NCD estimate the cost reductions based on avoidance of ED and hospital use and reductions in treatment costs for people with these chronic conditions as follows:

Annual cost reductions for states = Ann est cost/ person * est. percent of people to experience event/chronic condition * [EN – CN] * (1-FMAP)

The number of adults with I/DD who experience the chronic conditions by state was derived from analysis of T-MSIS data, where possible, and from national estimates, otherwise.¹⁰³ The estimated percentage of people who avoided hospital admission for nontraumatic dental care was obtained from an analysis completed by the Health Policy Institute, based on Texas Medicaid data.¹⁰⁴ The estimated percentage of people who would avoid an ED visit for a nontraumatic dental issue was obtained through analysis of T-MSIS data.¹⁰⁵ And the reduced costs of treatment for chronic conditions were derived from estimates produced by the NADP, using data from the Medical Expenditure Panel Survey (MEPS).¹⁰⁶ These figures were adjusted for inflation.

The analysis demonstrated that the total cost reduction of implementing a dental benefit is \$27.3 million. The cost reduction to states is a combined \$10.2 million. The savings to the Federal Government is an estimated \$17.1 million. These estimates are likely conservative because, for many of the estimates of the frequency of chronic conditions, NCD drew from the NADP's MEPS analysis for the general adult population. People with disabilities tend to experience higher levels of chronic conditions than do people without disabilities.

Return on Investment. To calculate the ROI, NCD subtracted the cost of providing dental coverage from the savings that would result from providing dental coverage (Table 7). The estimates demonstrate that the total ROI would be \$7.7 million. States' share of the ROI would be close to \$3 million. States' ROIs vary substantially. For example, Oklahoma would have an ROI of about \$15,000, while Maryland would have an ROI of about \$830,000. In only Nevada would the cost of implementing a dental benefit exceed savings by a minimal amount. Nevada is estimated to spend only an additional \$60,000 from implementing a Medicaid dental benefit for adults with I/DD, in exchange for having the preventive dental care of its adult citizens with I/DD covered.

Unmeasured Return on Investment. It is important to note that the conversations with key informants and stakeholders encouraged an expansion of the definition of ROI. Outcomes that are not easily quantifiable should also be considered an ROI. For example, improved oral health would decrease chronic pain, improve quality of life, and increase self-confidence to socialize and seek employment.

Summary of T-MSIS Analysis Results. In summary, the key findings from the T-MSIS analysis include the following: (1) covering basic dental care in Medicaid will likely lead to significantly greater receipt of dental care among adults with I/DD; (2) Medicaid waivers that cover Medicaid dental coverage for adults with I/DD for federal and state governments is estimated to total \$7.7 million, and states' share of that is estimated to be close to \$3 million; (2) the twelve states that currently do not provide extensive dental coverage would likely spend between \$52,000 (in Oklahoma) and \$1.8 million (in Texas) to provide such coverage to the

adults with I/DD are also likely to increase receipt of basic dental care, but not to the same extent as providing a general adult Medicaid dental benefit; and (3) even with dental coverage in Medicaid, approximately two-thirds

basic dental care for

[T]he ROI of providing basic Medicaid dental coverage for adults with I/DD for federal and state governments is estimated to total \$7.7 million, and states' share of that is estimated to be close to \$3 million. adult I/DD population; and (3) eleven of the twelve states that do not currently provide coverage of basic dental services in Medicaid would likely recoup all of these costs through the reduced cost of treating people with chronic

of adults with I/DD who receive Medicaid did not receive basic dental care, paid for by Medicaid. This suggests significant barriers to dental care beyond states' Medicaid coverage that must be addressed.

Furthermore and vitally, regarding the cost, savings, and ROI for providing basic dental coverage, (1) the ROI of providing basic

conditions and reductions in ED use and hospital stays for nontraumatic dental care.

It is important to note that the cost to quality of life of not having access to basic dental care is not counted in this ROI model. Basic dental care is essential for better life quality, and adults with I/DD are entitled to equitable supports to have a high quality of life.

Chapter 5: Opportunities and Recommendations for Change Within Medicaid

his section presents findings from the KII, stakeholder group, and DD questionnaire responses about the best use of Medicaid funding to reduce preventable oral health issues; recent state changes in Medicaid oral health policy, including pilot, promising, and unique initiatives; and promising practices of state DD agencies regarding oral health care for the adults they serve. NCD also assesses the extent to which the expert, stakeholder, and state administrator opinions align with the quantitative data analysis.

Opportunities in Medicaid

Providing Comprehensive Coverage of Dental Services in Medicaid. About one in four adults with I/DD who rely on Medicaid live in states that do not cover basic dental services in their Medicaid programs (Table 4). Key informants and stakeholders identified the lack of comprehensive dental benefits in all states as a major barrier to accessing dental care for adults with I/DD. Similarly, T-MSIS analysis showed a strong and clear association between states' Medicaid policy and the likelihood that an adult would receive basic dental care. Adults with I/DD living in states with coverage of dental care for the general adult population were substantially more likely to receive basic dental services, relative to adults with I/DD living in states with no dental care (Figure 1).

Federal Legislation. Comprehensive dental care could be mandated through legislation at the federal level for the adult Medicaid population, as was done for Medicaid-enrolled children in 1967 through the Medicaid EPSDT amendments, enacted as part of amendments to the Social Security Act.¹⁰⁷ Federal legislation would ensure that adult Medicaid beneficiaries with I/DD have ongoing access to dental coverage, regardless of whether states prioritize dental benefits for the general adult population in Medicaid in the future.

State Policy Change. Alternatively, the twelve states that do not currently require basic dental care could do so at the state level. Louisiana provides an example of a potential state pathway to coverage of dental services. Governor John Bel Edwards signed House Bill 172 into law, which extends comprehensive coverage of dental care for adults twenty-one years or older with I/DD who are enrolled in any Medicaid waiver program starting August 1, 2021. The coverage includes diagnostic, preventive, restorative, endodontic, periodontal, orthodontic, and prosthodontic services, oral and maxillofacial surgery, and emergency care.¹⁰⁸ Other states can follow this pathway by granting waiver enrollees with I/DD dental coverage through their state legislatures.

State Waivers to Provide Dental Benefits. States have the option to provide dental benefits through 1915(c), 1115 demonstrations, and 1915(i) waivers. The MOHPD shows the states that have implemented 1915(c) home- and communitybased services (HCBS) waivers and 1115 demonstrations to expand oral health benefits for the I/DD population. Additionally, twelve states and Washington, DC, have implemented 1915(i) state plan HCBS waivers to offer HCBS through the Medicaid state plan instead of through a waiver program. The 1915(i) waivers can target HCBS benefits to certain populations, increase financial eligibility for 1915(i) programs, establish a new Medicaid eligibility group for people eligible for state plan HCBS, and define the HCBS included in the benefit.^{109,110} These waiver options offer an opportunity for Medicaid innovation

and enhanced services for oral health for all or subsets of Medicaid enrollees. States can add dental services to existing 1915(c) or 1915(i) waivers or implement new waivers to provide

A unique aspect of the statemandated pilot program is it targets individuals with similar functional needs, rather than limiting it to people with a particular diagnosis.

diagnosis.112

I/DD diagnosis, like autism spectrum disorder,
it is important for state and federal Medicaid
policies to remain
flexible and tailored to
meet functional, rather
than diagnosis-based,
needs. Different patients,
depending on type and/or
severity of I/DD, may
need different covered

increased coverage for oral health and expand services to specific populations, such as people with I/DD. The T-MSIS analysis demonstrated that waivers increase access to basic dental care in states without Medicaid dental coverage.

Texas provides an example of such waiver programs. Texas has several 1915(c) waiver programs and a 1115 demonstration program that offer enhanced dental benefits to adults with I/DD. A state-mandated dental study to evaluate these Medicaid waiver programs found that the dental benefits offered by the Community Living Assistance Services and Supports (CLASS) waiver were most cost effective in reducing nontraumatic dental condition (NTDC) ED visits. Compared to three other Texas Medicaid waiver services or different frequency of services. This type of flexibility can be incorporated into Medicaid coverage. For example, eligibility for some Texas waiver programs, described earlier, is based on functional capacity, not the individual's diagnosis.¹¹³ While there are specific eligibility requirements to qualify for services under 1915(c) waivers, states have flexibility within these requirements, including in designating target populations and covered services.

programs, people receiving CLASS services had

lower ED utilization, while maintaining relatively

a state-mandated pilot program. Other states

dental benefits in their own states. A unique

low dental costs.¹¹¹ The state used these findings to inform which benefits should be offered in

could use the Texas pilot as a model for extending

aspect of the state-mandated pilot program is it

targets individuals with similar functional needs,

rather than limiting it to people with a particular

functional and health needs within even a single

Flexibility. Owing to the wide range of

Incentives. Key informants also noted the importance of ensuring there are incentives for expanding care to certain populations, such as people with I/DD. One such structure that could be implemented on the federal level would be to increase the FMAP for states that expand oral

health care to adults with I/DD. The FMAP is the percentage of state Medicaid expenditures the Federal Government contributes to the state.¹¹⁴ The Patient Protection and Affordable Care Act (ACA) created a recent precedent for such incentives, the Balancing Incentive Program, which increased the FMAP to states that made structural changes to increase long-term care services in HCBS.¹¹⁵ This mechanism could potentially be used to encourage increased training for oral health providers in treating patients with special needs.

Expanding Medicaid-Covered Dental Services in States with Dental Benefits. States that currently cover dental services in their Medicaid plans could expand reimbursement for certain dental codes to better serve adults with I/DD. Specific services that dental providers noted should be covered in Medicaid for adults with I/DD included (1) SDF application; (2) teledentistry; (3) house calls; and (4) desensitization and other behavior management techniques (e.g., use of a weighted blanket). The CDT codes developed by the American Dental Association that are used to bill insurers, including Medicaid, already contain codes related to these services, for which some states already reimburse providers. NCD's review of the most recently available Medicaid dental fee schedules for each state (fee schedules are from 2020 and 2021) found that twenty-five states reimburse for SDF application for adults (D1354-Interim Caries Medicament-Silver Diamine Fluoride Application—Arizona, Colorado, Connecticut, Delaware, Hawaii, Illinois, Iowa, Kentucky, Massachusetts, Michigan, Minnesota, Montana, Nebraska, Nevada, New Jersey, North Carolina, North Dakota, Ohio, Oklahoma, Oregon, South Dakota,

Vermont, Virginia, Washington, Wisconsin), while far fewer states, just ten, reimburse for teledentistry (D9995 and/or D9996-Colorado, Massachusetts, Missouri, Montana, New Jersey, New Mexico, North Carolina, Oregon, Virginia, Washington). Twenty-four state Medicaid fee schedules contain fees above \$0 for D9410, the house/extended care facility call code (home visit), in their Medicaid fee schedules, but states have different restrictions on how providers can use this code. D9410. Some states, like Rhode Island, only allow providers to bill this code once per facility visit, regardless of the number of patients seen, while other states, such as Washington and California, are allowed to bill this code once per patient. The behavior management codes D9920 and D9997 are sometimes used by providers to bill for desensitization and other behavior management techniques. Thirteen states reimburse providers for behavior management (D9920-behavior management, by report) in their fee schedules for adults (Arizona, Connecticut, Massachusetts, Minnesota, Montana, New Jersey, New York, Oregon, Pennsylvania, Rhode Island, South Dakota, Vermont, Washington), and three states reimburse for dental case managementpatients with special health care needs, D9997 (Connecticut, Missouri, Oregon).¹¹⁶

Expanding Technical Assistance for Provision of Dental Services. CMS could include guidance on providing care to adults with I/DD through technical assistance mechanisms, including hosting webinar series and learning collaboratives, supporting data reporting, and engaging in intensive one-on-one work with targeted states, including the development of waivers (see later in this chapter).¹¹⁷ CMS already has technical assistance mechanisms in place. In 2010, CMS launched the Oral Health Initiative to work with states to improve Medicaid-enrolled children's use of preventive dental care.

Increasing Reimbursement for Dental Providers. Medicaid reimbursement emerged as a key barrier to accessing oral health care from KIIs, stakeholders, and DD questionnaires. Some states have been advocating for better reimbursement to providers for the general adult Medicaid population, such as Michigan, where there has been no fee increase for decades.¹¹⁸ Conversations revealed approaches that both states and the Federal Government could take to improve reimbursement in Medicaid to overcome barriers to access.

At the state level, mechanisms that could raise reimbursement rates include the following:

Higher Reimbursement for Dental Care Provided to I/DD Patients. States have the option, through 1915 waiver and 1115 demonstration programs, to set reimbursement

New Mexico provides added reimbursement to dentists who receive training and certification for

Reimbursement Linked to Training. New Mexico provides added reimbursement to dentists who receive training and certification for treatment of people with I/DD. Similarly, AmeriHealth Caritas, a Medicaid MCO operating in the Philadelphia, Pennsylvania, area, has a separate reimbursement structure for dentists who receive additional training to treat people with I/DD within their Inclusive Dental Plan for treatment of patients with special needs; this incorporates and acknowledges the increased amount of time providers often must spend with a patient with I/DD.¹¹⁹

Federal Legislative Mechanisms for Increasing Reimbursement. At the federal level, a potential mechanism for raising reimbursement rates may be to include adults with I/DD in the medically

> underserved category. The Healthcare Extension and Accessibility for Developmentally Disabled and **Underserved Populations** (HEADs UP) Act would

amend the Public Health Act to include those with I/DD as a "Special Medically Underserved Population" (SMUP). If passed, this would increase Medicaid reimbursement rates for providers.¹²⁰ This bill has been introduced in two previous Congresses and at the time of the writing of this report has been reintroduced in the 117th Congress (H.R. 6075).

Increased Transparency in Reimbursement *Rates.* To demonstrate the impact of raising reimbursement rates on access to dental care and the potential best mechanisms for raising reimbursement rates, more transparency about provider reimbursement is needed. Key informants and stakeholders described multiple

treatment of people with I/DD. rates for dental care provided to people with I/DD that are higher than the general adult

population. For example, Colorado offers higher reimbursement rates in their dental fee schedule for HCBS-DD waiver participants (e.g., \$73.99 for a comprehensive oral evaluation versus \$37.72 for the general adult population). Similarly, Washington, DC, has a waiver program with higher fee-for-service reimbursement rates for treating patients with I/DD, relative to the general adult population. The literature review undertaken for this report found no evaluations of the impact of higher reimbursement rates on receipt of services in these states for this population.

challenges to measuring and comparing Medicaid reimbursement rates across states, in large part because more states are opting to use MCOs to deliver Medicaid services. Without better publicly available data on actual reimbursement rates for providers, it is difficult to assess the optimal reimbursement rates to expand the Medicaid provider networks and increase access to dental care, while containing costs.

Medicaid-funded Initiatives to Expand Access to Services

KIIs and summit attendees highlighted several promising practices worthy of further exploration, which are funded partially or fully through state Medicaid programs.

Multidisciplinary Health Center. Kentucky created the Lee Specialty Clinic, a statewide multidisciplinary health center that specializes in providing medical and dental care to people with I/DD. The health center is staffed by highly trained doctors and dentists, who solely treat people with I/DD. Their extensive experience treating people with I/DD, and their knowledge of behavioral modification and desensitization techniques, allows them to substantially reduce the need to use general anesthesia in the operating room to provide preventive dental services, thereby reducing overall costs. Many of their patients receive Medicaid coverage, which partially funds the center, in addition to other funds that come from the state. To date, efforts to expand this model to other states have been unsuccessful due to lack of state funding.

Pilot Programs. There are several states that have granted expanded oral health benefits for other select populations without disabilities. Knowledge gained from evaluations of these pilot projects could guide expanded dental coverage for adults with I/DD. For example, Washington State's Oral Health Connections Pilot Project aims to test the effect of enhanced oral health services, for diabetic or pregnant Medicaid clients ages twenty-one to sixty-four years in three counties, on health outcomes and cost of care. New York's Medicaid program is exploring an SDF training program for caregivers of children. Such approaches could be expanded to include adults with disabilities. Similar small-scale experimental programs could be employed for adults with I/DD in states with less funding.

Accessible Services. The delivery of dental programs must be examined as well as the benefit itself. Pilot programs and all programs that expand coverage to adults should consider how people will be able to physically access care in the design of their projects. For example, California implemented a pilot program to provide additional treatment for people with higher risk of getting cavities. While this increased the covered services for patients with high caries risk, it required patients to come in person for up to four to five different visits for each product recommended to them under this pilot (e.g., fluoride varnish). They had to travel to a dental institution or dental school where the services were offered. As a result of the language in the pilot program guidelines, the process of receiving care was burdensome owing to the number of times patients were required to travel for services.¹²¹ An example of a pilot program to increase access was implemented in partnership between New Hampshire's Division of Public Health Services, the state's Medicaid agency, and the Women, Infants, and Children (WIC) program. The Pay for Prevention program offers preventive dental services for children and pregnant women at WIC offices.¹²² The program provided

comprehensive preventive oral health services, including dental sealants, fluoride varnish, and oral health education delivered via public health hygienists and dental assistants. The program also provided referrals to select, local, Medicaid enrolled dental providers. Of 857 pregnant women served by the program, 37 percent were referred to a dentist for urgent needs, and 75 percent received sealants, potentially avoiding more painful and costly dental issues. Improving access to oral health care by bringing oral health care directly to potential beneficiaries through state agency partnerships or mobile clinics could be replicated for the I/DD population. For example, Missouri and New Jersey have implemented mobile dental clinics, which can overcome transportation barriers to dental care

faced by adults with I/DD, especially those living in rural areas or with limited transportation options.^{123,124}

Expanding Medicaid Provider Network

Experienced in Treating Adults with I/DD Through Enhanced Training. There are also models for training Medicaid dental providers to work with the disability population, potentially expanding the provider network capable of treating adults with I/DD and increasing access. AmeriHealth Caritas's Inclusive Dental Plan, a plan of the previously mentioned Medicaid MCO in Pennsylvania, also partners with dental schools to train oral health providers in supporting the oral health needs of patients with disabilities.¹²⁵ The specialized continuing education extends beyond the training dental students receive in dental school under the revised Commission on Dental Accreditation (CODA) standards.

Missouri and New Jersey have implemented mobile dental clinics, which can overcome transportation barriers...

Ensuring Coordination Between DD Agencies and Medicaid. Coordination between DD agencies and Medicaid MCOs will likely better facilitate utilization of managed care by adult Medicaid beneficiaries with I/DD. As described earlier in the report, more states are moving toward managed care delivery systems for Medicaid administration. Thus, it will be important to ensure that MCOs are familiar with the I/DD population and their needs.

DD agencies can provide key support to MCOs in serving their beneficiaries with special needs. For example, in New Jersey, adults with I/DD have an assigned case manager to help them navigate DD services and other communitybased services. In addition, Medicaid MCOs may assign that same person a different care manager

> to assist with insurance issues and access to medical and dental services. Coordination between these two points of contact facilitates access to

dental care. Accessing dental care for adults with I/DD requires not only the insurance coverage provided by the MCOs but also transportation and involvement of group home staff, services typically provided by DD contractors, requiring coordination between DD contractors and Medicaid providers.

The DD agency survey undertaken for this project provided examples of how some states pursue close coordination with MCOs. For example, the Delaware DD agency has established points of contact within the MCOs to improve coordination. The Connecticut DD agency reports being in frequent communication with the Connecticut Dental Health Partnership MCO, which manages oral health benefits. In Pennsylvania, DD agency staff have developed relationships with dental providers who specialize in providing dental care for people with I/DD. In Louisiana, representatives from the DD agency and Medicaid MCOs participate in a dental task force with I/DD advocates in the state.

DD agencies take a range of approaches to coordinating oral health services with their states' Medicaid programs, according to the survey responses. Some states have regularly scheduled meetings or ad hoc meetings to coordinate benefits with the state's Medicaid agency, sometimes facilitated by the agencies being housed in the same department. Two agencies (Louisiana and Washington, DC) noted they have a memorandum of understanding (MOU) or a memorandum of agreement (MOA) with the lead Medicaid agency. In Washington, DC, the agencies coordinate weekly (if not daily) through the MOA and MOU to provide waiver services to the I/DD population. Similarly, both agencies in Washington state coordinate to resolve oral health care issues.

Incorporating Patient Feedback. States may also institute processes for incorporating feedback on their programs from adults with I/DD and their families. The DD survey revealed that some states have no formal process for receiving input about the patient experience. Most states, however, mentioned receiving patient feedback through one of the following means: surveys, care coordinators, advocacy organizations, public commission or council meetings, and an advisory body. Additional practices included a complaint hub in Florida that handled complaints from patients and public forums held by the Ohio DD agency and the Ohio Department of Medicaid.

Chapter 6: Opportunities Outside of Medicaid

Beyond the Medicaid program, other actors are working to expand access to oral health care for people with special needs. For example, legislation was introduced in the 117th Congress to include dental benefits in Medicare, including the Medicare Dental, Vision, and Hearing Act of 2021 (H.R. 4311) that would add a dental benefit to Medicare Part B.¹²⁶ If this

or similar legislation were passed, enacted, and funded, adults with I/DD across the United States who are eligible for Medicare would receive dental benefits coverage.

Other smaller-scale initiatives should be assessed to determine whether they would be cost effective for Medicaid. For example, [A] pilot program implemented in the Virginia VA Community Living Center required nursing staff to brush the teeth of residents once a day. This program resulted in reducing the incidence of pneumonia by approximately 90 percent and an estimated savings of \$9.4 million over three years.

dental students opportunities to serve a wide range of patients, including those with disabilities and I/DD. Examples of this model are the Community Dental Center at Harvard that uses students as dental providers and assistants, and clinics at Temple University, Rutgers, and NYU.¹²⁸⁻¹³¹ Dental schools in Washington, Arizona, and New York offer

> fellowships and residencies for providers interested in serving patients with special needs. State and local boards can also require board-certified dentists to take continuing dental education courses on treatment of patients with special needs. Some promising practices aim to increase

a pilot program implemented in the Virginia VA Community Living Center required nursing staff to brush the teeth of residents once a day. This program resulted in reducing the incidence of pneumonia by approximately 90 percent and an estimated savings of \$9.4 million over three years, as of July 2019.¹²⁷

Community dental centers, housed at universities and teaching hospitals, provide

coordination between medical and dental providers. For example, the Arc of Mercer County in New Jersey currently runs a medical center offering medical, behavioral, and podiatry care to people with I/DD and soon will be offering dental care, all under one roof.¹³²

The University of Buffalo has been exploring the creation of a dentist and occupational therapist program. The program would aim to incorporate dental hygiene into training for occupational therapists to help patients with daily oral hygiene maintenance and educating dentists on how to handle their patients.¹³³

Beyond these promising practices, summit attendees and key informants provided other insights into improving access to oral health care for adults with I/DD.

Patient-Centered Care. Interviewees described patient-centered care that includes asking patients about their goals for care, as an approach that improves care. Relatedly, one stakeholder noted the importance of promoting sensory accommodations

In 2021, the New Jersey chapter of the American Academy of Pediatrics began working with the developmental disabilities agency

to include oral health information in

DSPs' training . . .

described earlier, prior research on the impact of reimbursement rates on receipt of health care has compared receipt of health care before and after policy changes that directed Medicaid agencies to increase

(i.e., light dimmers, softer colors, weighted blankets) as an accommodation covered under the Americans with Disabilities Act, along with more obvious accommodations for people with physical

disabilities like chair lifts and wider doorways.

Training Caregivers on Oral Hygiene. Interviewees also noted the importance of training direct support professionals (DSPs) and others of the home health aide workforce about oral hygiene. Often this workforce is responsible for daily hygiene activities for many people with disabilities, including maintenance of oral health. New Jersey provides an example of implementing this approach. In 2021, the New Jersey chapter of the American Academy of Pediatrics began working with the developmental disabilities agency to include oral health information in DSPs' training as part of the Improving Oral Health across the Lifespan Program.¹³⁴ reimbursement rates, rather than examining reimbursement rates directly. This data could be used to pinpoint the optimal reimbursement rates that both ensure adequate Medicaid participation among health care providers and are cost effective.

Ongoing Evaluation of Pilot Programs. As noted earlier, innovative and promising publicly funded state and local pilot programs should be evaluated for effectiveness and costeffectiveness to inform Medicaid policy and payment structures.

Effects of Specific Benefits. Future studies should examine the specific benefits within waiver programs that are most associated with cost-effective outcomes. Most evaluations of

Areas for Future Research

NCD's research has highlighted key gaps in overall research and data that should be addressed to ensure that Medicaid policy and programs best address the oral health disparity experienced by adults with I/DD in a costeffective manner.

Data on Reimbursement Rates. Reimbursement levels provided by managed care organizations to health care providers are not publicly available, making it virtually impossible for researchers to gather accurate data about actual reimbursement rates. As waiver programs examine packages of benefits. To the extent possible, disentangling the impact of specific elements of these programs would improve knowledge about effective interventions to improve oral health outcomes for adults with I/DD.

Medicaid Policy for the General Adult Population. It is vital that there is ongoing research to examine the impact on adults with I/DD of new or proposed Medicaid policies targeted at the general adult population. For example, a University of Michigan study examined the potential impact of the state's 1115 waiver work requirements. The study found that 94 percent of Medicaid beneficiaries who were unable to work had chronic physical or mental health conditions, and nearly 50 percent had impaired mental functions that did not allow them to work.¹³⁵ A federal court in 2020 struck down work requirements in state Medicaid 1115 waivers as unlawful, in part owing to their restrictions on access to care.136

Dental Treatment in the Operating Room. As described in chapter 2 some adults with I/DD

receive oral health treatment in the OR because they require general anesthesia to tolerate the treatment. Adults with I/DD who receive routine dental care in the OR often are among the most vulnerable of adults with I/DD. Many are nonverbal and unable to articulate experiences of oral pain. There are many drawbacks to providing basic or routine dental treatment in the OR, including the dangers of general anesthesia, the expense, the difficulty of coordinating this type of care, and the typically long wait times for OR care. There is very little research available on the rates of receipt of dental care in the OR, the average wait time for routine dental care, the trends in availability of ORs for dental care, effective dental practices to treat these patients outside the OR, and the cost-effectiveness of investing in training of dental providers to reduce the need for OR care. As described in chapter 5, highly trained dental providers may be able to reduce the need for OR care. More research is needed about the best approaches to addressing the dental needs of adults with the most serious forms of I/DD.

Conclusions

This report used a mixed-methods approach to address the overarching research question: should CMS require state Medicaid agencies to implement Medicaid reimbursement and payment policies that promote access to dental care for adults with I/DD, and could that ultimately be a cost-effective option over the long term? Because Medicaid adult dental benefits vary widely by state, and there is a dearth of research on how the Medicaid program should be structured to best address oral health disparities for adults with I/DD, NCD assessed multiple aspects of the Medicaid program, at the state and federal levels.

The research examined the relationship between state Medicaid dental benefits and receipt of basic dental care among adults with I/DD and the estimated cost and potential savings of implementing basic dental Medicaid benefits in states that do not currently do so. Further, NCD examined the role of coordination between DD agencies and Medicaid agencies for improving access to dental care and promising Medicaid-funded state strategies and privately funded local strategies for expanding dental care for adults with I/DD.

Key Findings from the research presented in this report follow.

The total estimated cost of providing extensive dental benefits to adults with I/DD in the twelve states that do not currently provide dental benefits would be about \$19.6 million annually, with the Federal Government responsible for approximately \$12.3 million of that cost. However, total cost reductions from implementing a dental benefit, through reductions in emergency department use and hospital admissions and in the cost of treating chronic diseases exacerbated by poor oral health, would be \$27.3 million. In total, introducing a dental benefit would lead to an estimated \$7.7 million return on investment.

Adults with I/DD are substantially more likely to receive basic dental care if they live in states with Medicaid dental benefits for adults, relative to adults with I/DD that live in states without these benefits. In the twelve states that do not provide Medicaid dental benefits to adults, seven have Medicaid waivers that expand dental benefits for adults with I/DD. Adult Medicaid beneficiaries with I/DD in these waiver states were 50 percent more likely to receive basic dental care, compared to adult Medicaid beneficiaries with I/DD in states without waivers.

Even in states with extensive dental benefits, only one-third of adult Medicaid

beneficiaries with I/DD received basic dental care, paid for by Medicaid, in a year. Many

barriers to receiving dental care for adults with I/DD remain. Among these barriers is the lack of dental providers who participate in Medicaid. Medicaid

Even in states with extensive dental benefits, only one-third of adult Medicaid beneficiaries with I/DD received basic dental care, paid for by Medicaid, in a year.

reimbursement rates are significantly lower than reimbursement rates provided by private insurers. Although data is unavailable to thoroughly assess the impact of raising

reimbursement rates on the participation of dental care providers providing treatment to patients with I/DD in Medicaid, prior research indicates that policies that increased Medicaid

reimbursement rates increased access to medical care for Medicaid beneficiaries.

Key Recommendations

B ased on the research presented in this report, the key recommendations are as follows:

Congress:

NCD recommends that Congress pass legislation that would require state Medicaid programs to provide extensive adult dental benefits for people with I/DD or create financial incentives for states to do so. States should have flexibility in implementing dental benefits to ensure they address the needs of their I/DD population. Evaluations of existing state programs should inform the design and implementation of these benefits.

States:

As we acknowledge that federal legislation can require a lengthy process for passage, NCD also recommends that states should add dental benefits for adults with I/DD to existing or new 1915(c) and 1915(i) waivers or 1115 demonstrations. States can refer to waivers in other states that extend dental coverage to adults with I/DD as a starting point or template to design their own programs. States should consider available data about and evaluations of these waiver programs to prioritize the types of dental services and target populations to include in their own waivers. States can use available data as guidance to maximize access to key, cost-effective dental services while balancing available funding.

- States should create greater transparency concerning managed care reimbursement rates. The lack of dental providers who participate in Medicaid remains a barrier to receipt of dental care. There is a lack of publicly available data about Medicaid Managed Care Organization reimbursement rates for dental care providers and creating policies that incentivize dental providers to participate requires an analysis of current rates.
- States should fund additional programs that would improve oral healthcare for people with I/DD. Other barriers to oral health care must be addressed and could be funded through the Medicaid program, including expanding the dental workforce whose members have expertise in treating adults with I/DD through continuing education programs, implementing programs that improve daily oral care provided by caregivers, and improving education and support for good oral hygiene for adults with I/DD. Additionally, states must address

transportation barriers. States should coordinate services between DD agencies and Medicaid providers.

U.S. Department of Health and Human Services

 The U.S. Department of Health and Human Services, through the Administration on Community Living, should conduct additional research to offer policy insights and recommendations that would reduce the need for the receipt of dental care in the OR and to improve access to the OR for people with I/DD. Many adults with serious I/DD receive basic dental care under general anesthesia in hospital ORs. Providing basic dental care in the OR is expensive. Further, adults with I/DD typically face long waiting lists to receive such care, owing to the shortage of available OR space for these procedures. More research is needed to pinpoint clear policy recommendations that would reduce the need for the receipt of dental care in the OR and to improve access to the OR for these vulnerable adults who face serious challenges.

Appendices

Appendices: Contents

Appendix A: Agenda and Attendee List for Virtual Stakeholder Meeting 65		
Appendix B: Questionnaire to State Directors of Developmental Disabilities Agencies		
Appendix C: Details About the Fifty-State and DC Medicaid Oral Health Policy Database		
General Medicaid Characteristics		
Waivers		
Medicaid Fee-for-Service Fee Schedules		
Medicaid Fee Schedule and Frequency Sources		
CDT Code Descriptors83		
Appendix D: <i>ICD-10</i> Diagnosis Codes for Autism Spectrum Disorder, Intellectual Disability and Related Conditions, Cerebral Palsy, and Other		
Developmental Delays		
Appendix E: Details About T-MSIS Sample		
Appendix F: Developmental Disabilities Agency Leader Questionnaire Responses About Barriers to Oral Health		

Appendix A: Agenda and Attendee List for Virtual Stakeholder Meeting

Making Sufficient Oral Health Care for People with I/DD a Cost-Effective Reality: Examining the Medicaid Reimbursement Rate Tuesday, November 17, 2020 | 10:00 AM–12:30 p.m. EST National Center for Children in Poverty, Bank Street Graduate School of Education Health Policy Institute, American Dental Association Funded by the National Council on Disability

Agenda

*Times in Eastern

- 1. National Council on Disability introduction to study goals and background (10:00-10:10 a.m.)*
- 2. Introduction to the study team (10:10–10:15 a.m.)
- 3. Presentation of our study methods (10:15-10:30 a.m.)
 - i. Research questions
 - ii. Methods
 - iii. Timeline
- 4. First round of breakout discussions (10:30-11:00 a.m.)
 - a. Introductions within breakouts
 - b. Obtaining feedback on key aspects of the study
 - i. Innovative state Medicaid policies and Medicaid policy dimensions
 - ii. Medicaid claims data methodology and analysis advice
 - iii. Coordination of state DDD and Medicaid agencies and innovative oral health care practices in DDD agencies
 - iv. Comments on study goals and research questions and other important considerations for oral health care access for the I/DD population
- 5. Transition to second round of breakout rooms (11:00–11:05 a.m.)
- 6. Second round of breakout discussions (11:05–11:30 a.m.)
 - a. Introductions within breakouts
 - b. Obtaining feedback on key aspects of the study

- i. Innovative state Medicaid policies and Medicaid policy dimensions (1 of 2)
- ii. Innovative state Medicaid policies and Medicaid policy dimensions (2 of 2)
- iii. Coordination of state DDD and Medicaid agencies and innovative oral health care practices in DDD agencies
- iv. Comments on study goals and research questions and other important considerations for oral health care access for the I/DD population
- 7. Report out to the group (11:30 a.m.-12:00 p.m.)
- 8. Next steps (12:00-12:15 p.m.)

Attendees

Name	Title	Organization
Steve Beetstra	President	Special Care Dentistry Association (SCDA)
Alixe Bonardi	Senior Policy Specialist	Human Services Research Institute
Melissa Burroughs	Senior Oral Health Campaign Manager	Families USA
Natalia Chalmers	Chief Dental Officer	Centers for Medicare & Medicaid Services
Stacey Chazin	Director of Capacity Building and Technical Assistance	Oral Health Progress and Equity Network (OPEN)
Carrie Coffield	Assistant Professor of Pediatrics	The Boggs Center on Developmental Disabilities, Rutgers RWJMS
Jack Dillenberg	Dentist, Dean Emeritus	Arizona School of Dentistry and Oral Health
Marty Ford	Senior Advisor	The Arc
David Fray	Dentist	American Academy of Developmental Medicine & Dentistry (AADMD)
Brooke Fukuoka	Dentist	American Dental Association (ADA) Council on Advocacy for Access and Prevention (CAAP)
Dena Gassner	PhD candidate/Board Member	Adelphi University/Board of Directors, The Arc
Carrie Hanlon	Project Director	National Academy for State Health Policy (NASHP)
Matthew Holder	ABDM Liaison	American Academy of Developmental Medicine and Dentistry (AADMD)
Greg Howe	Senior Program Officer	Center for Health Care Strategies
Joseph Macbeth	President and CEO	National Alliance for Direct Support Professionals (NADSP)
Mike Monopoli	Vice President of Grant Strategy	DentaQuest

Name	Title	Organization
Steven Perlman	Global Clinical Advisor and Founder	Special Olympics Special Smiles
Madeline Pucciarello	Program Officer	Center for Health Care Strategies
Gary Pickard	Director of Government and Industry Services	Pacific Dental Services Foundation
Colin Reusch	Senior Advisor for Oral Health Policy	Community Catalyst
Bonnie T. Stanley	Dental Director	Dental Director NJ Family Care
JohnTschida	Executive Director	Association of University Centers on Disabilities (AUCD)
Barbie Vartanian	Executive Director	Project Accessible Oral Health (PAOH)
Bridget Walsh	Senior Policy Analyst	Medicaid Matters (New York State)
Allen Wong	President	American Academy of Developmental Medicine and Dentistry (AADMD)
Christine Wood	Executive Director	Association of State and Territorial Dental Directors (ASTDD)
Billy Altom	Council Member	National Council on Disability
Joan Durocher	General Counsel & Director of Policy	National Council on Disability
Rick Rader	Council Member	National Council on Disability
Amged Soliman	Attorney Advisor	National Council on Disability
Emma Browse	Graduate Research Assistant	National Center for Children in Poverty, Bank Street College of Education
Chelsea Fosse (Co-PI)	Senior Health Policy Analyst	Health Policy Institute, American Dental Association
Jennifer Hernandez	Graduate Research Assistant	National Center for Children in Poverty, Bank Street College of Education
Heather Koball (Co-Pl)	Codirector	National Center for Children in Poverty, Bank Street College of Education
Akilah Moore	Administrative Assistant	National Center for Children in Poverty, Bank Street College of Education
Suma Setty	Senior Research Associate	National Center for Children in Poverty, Bank Street College of Education

Appendix B: Questionnaire to State Directors of Developmental Disabilities Agencies

Purpose: This fifty-state (and Washington, DC) questionnaire is sponsored by the National Council on Disability and is meant to aid in better understanding how DD agencies coordinate care for adults with intellectual and developmental disabilities (IDD). We are also interested in learning about oral health benefits conferred to adults with IDD served by DD agencies in your state.

Background: The Bank Street Graduate School of Education and the Health Policy Institute at the American Dental Association are conducting a ten-month study funded by the National Council on Disability. The study focuses on Medicaid policies that cover oral health services and aims to identify best Medicaid-related practices and policies related to oral health care for adults with IDD.

Security: Qualtrics, this questionnaire platform, uses Transport Layer Security (TLS) encryption (also known as HTTPS) for all transmitted data (visit the website https://www.qualtrics.com/security -statement/ for more details). Findings from this questionnaire may be reported at the national or state levels. We will only identify your state/agency name in our final report with your permission.

Q3 First and Last Name

Q4 Title/Role

Q5 Agency Name

End of Block: Default Question Block

Start of Block: State

Q6 In which state do you currently reside?

▼ Alabama . . . Wyoming

End of Block: State

Start of Block: Block 2

Display Question 7: If Q6 = California Or Q6 = Colorado Or Q6 = Connecticut Or Q6 = Delaware Or Q6 = District of Columbia Or Q6 = Idaho Or Q6 = Illinois Or Q6 = Iowa Or Q6 = Massachusetts Or Q6 = Montana Or Q6 = New Jersey Or Q6 = New Mexico Or Q6 =

New York Or Q6 = North Carolina Or Q6 = North Dakota Or Q6 = Ohio Or Q6 = Oregon

Q7 Our understanding is that your state provides extensive dental benefits to adults who are covered by Medicaid (see *DentaQuest's Jan 2020 Report* for more details on what constitutes "extensive").

If adults with IDD served by your agency receive additional oral health services compared to the general Medicaid adult population (e.g., more dental cleanings covered by Medicaid, publicly funded clinics), how do you educate the people served by your agency and their family members and caregivers about these additional services?

If adults with IDD served by your agency do not receive additional oral health services, please type "N/A or none."

End of Block: Block 2

Start of Block: Block 3

Display Question 8: If $Q6 = Alaska \ Or \ Q6 = Arizona \ Or \ Q6 = Arkansas \ Or \ Q6 = Florida \ Or \ Q6 = Georgia$ $Or <math>Q6 = Hawaii \ Or \ Q6 = Indiana \ Or \ Q6 = Kansas \ Or \ Q6 = Kentucky \ Or \ Q6 = Louisiana \ Or \ Q6 = Maine$ $Or \ Q6 = Michigan \ Or \ Q6 = Minnesota \ Or \ Q6 = Mississippi \ Or \ Q6 = Nebraska \ Or \ Q6 = Nevada \ Or$ $Q6 = New Hampshire \ Or \ Q6 = Oklahoma \ Or \ Q6 = Pennsylvania \ Or \ Q6 = South \ Carolina \ Or \ Q6 = South$ $Dakota \ Or \ Q6 = Texas \ Or \ Q6 = Utah \ Or \ Q6 = Vermont \ Or \ Q6 = Virginia \ Or \ Q6 = West \ Virginia \ Or \ Q6 = Wyoming$

Q8 Our understanding is that your state provides limited or emergency-only dental benefits to adults who are covered by Medicaid (see *DentaQuest's Jan 2020 Report* for more details on what constitutes "limited and emergency-only").

If adults with IDD served by your agency receive additional oral health benefits compared to the general Medicaid adult population (e.g., additional covered dental cleanings), how do you educate the people served by your agency and their family members and caregivers about these additional services?

If adults with IDD served by your agency do not receive additional oral health services, please type "N/A or none."

End of Block: Block 3

Start of Block: Block 6

Display Question 9: If Q6 Alaska Or Q6 = Arizona Or Q6 = Arkansas Or Q6 = California Or Q6 = Colorado Or Q6 = Connecticut Or Q6 = Delaware Or Q6 = District of Columbia Or Q6 = Florida Or Q6 = Georgia Or Q6 = Hawaii Or Q6 = Illinois Or Q6 = Indiana Or Q6 = Iowa Or Q6 = Kansas Or Q6 = Kentucky Or Q6 = Louisiana Or Q6 = Maine Or Q6 = Massachusetts Or Q6 = Michigan Or Q6 = Minnesota Or Q6 = Mississippi Or Q6 = Missouri Or Q6 = Montana Or Q6 = Nebraska Or Q6 = Nevada Or Q6 = New Jersey Or Q6 = New Mexico Or Q6 = New York Or Q6 = North Carolina Or Q6 = North Dakota Or Q6 = Ohio Or Q6 = Oklahoma Or Q6 = Oregon Or Q6 = Pennsylvania Or Q6 = Rhode Island Or Q6 = South Carolina Or Q6 = South Dakota Or Q6 = Texas Or Q6 = Utah Or Q6 = Vermont Or Q6 = Virginia Or Q6 = Washington Or Q6 = West Virginia Or Q6 = Wisconsin Or Q6 = Wyoming

Q9 How does your agency coordinate health care services for adults with IDD, particularly oral health care, with your state's Medicaid agency (e.g., Do you have an MOU in place? Are there regularly scheduled meetings between the agencies? Are there regulations related to this coordination?)?

End of Block: Block 6

Start of Block: Block 4

Display Question 10: If Q6 = Alabama Or Q6 = Maryland Or Q6 = Tennessee

Q10 Our understanding is that your state does not provide dental benefits to adults who are covered by Medicaid (see *DentaQuest's Jan 2020 Report,* available at *https://www.carequest.org/system/files* /*CareQuest-Institute-Health-Mouths-Why-They-Matter-for-Adults-and-State-Budgets-Brief.pdf*).

If adults with IDD served by your agency receive additional oral health services compared to the general population of adults covered by Medicaid, how do you educate the people served by your agency and caregivers about these additional services?

If adults with IDD do not receive additional oral health benefits please type "N/A or none."

End of Block: Block 4

Start of Block: Block 5

Q11 If your agency has a budget for oral health-related services and activities for adults with IDD, please describe these services and activities and funding sources.

Q12 From your perspective, what are the main barriers to oral health care for adults with IDD in your state?

Q13 How do you go about including patients, and receiving their input, at your agency and intra-agency meetings concerning "the patient experience"?

Q14 Would you be willing to speak with us over the phone for approximately thirty minutes about oral health issues for adults with IDD in your state? Or is there someone else in your agency you would recommend we speak with (please add contact information below)?

Q15 Thank you for contributing your time to this important project to better understand oral health care services for adults with IDD.

For more information about this survey, please contact Suma Setty at ssetty@bankstreet.edu.

Appendix C: Details About the Fifty-State and DC Medicaid Oral Health Policy Database

The Medicaid Oral Health Policy Database (MOHPD) contains information relevant to Medicaid state policy and the oral health of adults with intellectual and/or developmental disabilities (I/DD) in each state and the District of Columbia (DC). The MOHPD compiles original data collected from Centers for Medicare and Medicaid Services (CMS) waiver applications and other materials and state Medicaid fee schedules, and consolidates relevant data from leading sources of information about oral health and Medicaid research, including the Kaiser Family Foundation, the American Dental Association's Health Policy Institute, the Medicaid/Medicare/CHIP Services Dental Association, and the U.S. Bureau of Labor Statistics.

To date, this is the only database that consolidates key information about Medicaid dental waiver programs and available Medicaid maximum fee-for-service (FFS) fees for select Code on Dental Procedures and Nomenclature (CDT) from all fifty states and DC. The information on Medicaid dental waiver programs shows which states have decided to expand dental services for adults with I/DD, what dental benefits beyond those in the state plan are available under the waiver programs, and specifics about the populations granted expanded dental benefits under the waiver. For most 1915 waivers, there is additional information on the cost cap of dental services allowed per waiver enrollee and the number of enrollees per waiver year. FFS fees show whether a state has listed an amount for CDT codes relevant to the oral health of adults with I/DD, like behavior management (D9920), in their Medicaid fee schedule and the maximum reimbursement rate Medicaid will reimburse providers who bill for this service.

While the purpose of the CDT code is to "achieve uniformity, consistency and specificity in accurately documenting dental treatment,"¹³⁷ codes may be applied differently state by state. For example, in New Mexico, the D9920-behavior management code is reserved for use by dental providers who have completed a special needs care training program, which is not the case in other states.¹³⁸ Another example is Massachusetts, where fees for some dental codes are listed as Individual Consideration, or IC, meaning that some procedures would be reimbursed based on several factors such as the time required to perform the procedure and the severity and/or complexity of the patient's condition, among others.¹³⁹ In addition, some states may have different fee schedules for waiver program enrollees than the general population and/or different fees depending on the region of the state (e.g., Hawaii). The MOHPD displays FFS fees for the general adult population as found on publicly available Medicaid fee schedules. No Medicaid FFS dental fee schedules for the general adult population, and fees were listed as n/a, or not applicable.

The CDT Codes selected for inclusion in the MOHPD were as follows:

- the most common procedure codes for adults, as identified in prior research of the American Dental Association's Health Policy Institute¹⁴⁰;
- related to prevention and/or arrest of dental disease such as nutritional and oral hygiene counseling, topical fluoride application, and silver diamine fluoride (SDF); and/or
- 3. adjunctive services that—when offered and paid for—promote access to oral health care for the I/DD population, such as behavior management, case management, and teledentistry.

The remainder of this appendix provides a brief explanation of relevant dimensions contained in the database.

Database Sections (correspond with tabs in Excel spreadsheet):

General Medicaid Characteristics Waivers Medicaid Fee-for-Service Fee Schedules Medicaid Fee Schedule and Frequency Sources CDT Code Descriptors

General Medicaid Characteristics

- 1. Medicaid fee-for-service (FFS) reimbursement rates for adult dental care services as percentage of fees charged by dentists, 2016
 - a. Column B
 - b. Field: Percentage
 - c. Source of Data: N. Gupta, C. Yarbrough, M. Vujicic, A. Blatz, and B. Harrison, *Medicaid Fee-For-Service Reimbursement Rates for Child and Adult Dental Care Services for All States, 2016* (Chicago: Health Policy Institute, American Dental Association, 2017).
 - d. Explanation: Higher reimbursement rates may mean more dentists are available to serve Medicaid patients. Only collected for those classified as extensive dental benefits in 2016
- 2. Medicaid FFS reimbursement rates for adult dental care services as percentage of private reimbursement for dental services, 2016
 - a. Column C
 - b. Field: Percentage
 - c. Source: Gupta et al., Medicaid Fee-For-Service Reimbursement, 2017.
 - d. Explanation: Higher reimbursement rates may mean more dentists are available to serve Medicaid patients.

- 3. As of September 8, 2021, has the state expanded Medicaid to 138 percent of Federal Poverty Level for Adults?
 - a. Column D
 - b. Field: Yes or No
 - c. Source: Kaiser Family Foundation, Status of State Medicaid Expansion Decisions: Interactive Map (October 1, 2020), accessed October 15, 2020, https://www.kff.org/medicaid/issue-brief /status-of-state-medicaid-expansion-decisions-interactive-map/.
 - d. Explanation: More people being served by Medicaid
- 4. Date of Medicaid expansion implementation, if applicable
 - a. Column E
 - b. Source: Kaiser Family Foundation, Status of State Medicaid Expansion Decisions: Interactive Map (October 1, 2020), accessed October 15, 2020. https://www.kff.org/medicaid/issue-brief /status-of-state-medicaid-expansion-decisions-interactive-map/.
- 5. Is dental access delivered via fee for service, managed care, or both?
 - a. Column F
 - b. Fields: Fee For Service (FFS) and/or Managed Care (MC)
 - c. Source: Medicaid/Medicare/CHIP Services Dental Association (MSDA), 2019 National Policy, 2019, accessed October 2020. https://www.msdanationalprofile.com/profiles/2019/national/all /policy (free account creation required to access).
 - d. Note about the MSDA source: MSDA surveys all fifty states and DC Medicaid and CHIP Oral Health Programs. MSDA data collected in the MOHPD reflects the answers from that survey of state representatives. The latest available data is from 2019. This column describes the delivery models for dental services to adults and children. If a state appears in the list for "Dental access under FFS," then it was classified as FFS. If a state appears in the list for "Dental Access under Managed Care," then it was classified as MC. If it appeared in both lists, it was classified as FFS and MC. In states classified as FFS and MC, some dental services are delivered FFS, and/or different populations may receive dental services through different delivery methods (FFS or MC).
 - e. Explanation: Reimbursement rates for dental services delivered via managed care are not publicly available. Medicaid fee schedules reflect fees for dental services delivered via FFS.
- 6. 2021 NASHP classification of Medicaid adult dental coverage
 - a. Column G
 - b. Fields: No Coverage, Emergency, Limited, Extensive

- c. Source: National Academy for State Health Policy, *State Medicaid Coverage of Dental Services for General Adult and Pregnant Populations* (2021), accessed September 2021, https://www.nashp.org/state-medicaid-coverage-of-dental-services-for-general-adult-and-pregnant-populations/.
- d. Explanation: This is the latest classification of adult Medicaid dental benefits across all fifty states and DC.
- 7. 2018 CHCS classification of Medicaid adult dental coverage (general dental benefits for adults)
 - a. Column H
 - b. Fields: No coverage, Emergency Only, Limited, Extensive
 - c. Source: *Medicaid Adult Dental Benefits: An Overview* (Hamilton, NJ: Center for Health Care Strategies, Inc., July 2018), https://www.chcs.org/media/Adult-Oral-Health-Fact-Sheet_072718.pdf.
 - d. Explanation: The 2018 classification was used for Transformed Medicaid Statistical Information System (T-MSIS) analysis to align with the year of T-MSIS claims data.
- 8. Is behavior management covered for special populations?
 - a. Column I
 - b. Fields: Yes/No
 - c. Source: Medicaid/Medicare/CHIP Services Dental Association (MSDA), *MSDA National Profile: Benefits, D9920-Behavior Management* (2019), accessed October 2020, https://www .msdanationalprofile.com/profiles/2019/national/all/benefits/dental-codes/37?chip=0 (free account creation required to access).
 - d. Explanation: It is a measure that would benefit patients with I/DD and may increase the likelihood of patients returning for dental visits. This may decrease the likelihood of advanced dental complications. Desensitization is folded into this (no separate code).
- 9. Is case management covered for special populations? (Y/N)
 - a. Column J
 - b. Fields: Yes/No and any qualitative information about the populations covered
 - c. Source: Medicaid/Medicare/CHIP Services Dental Association (MSDA), MSDA National Profile: Benefits, D9991-9994 Case Management Codes Coverage (2019), accessed October 2020, https://www.msdanationalprofile.com/profiles/2019/national/all/benefits/dental-codes/39?chip=0 (free account creation required to access).
 - d. Explanation: It is a preventative measure that would decrease the likelihood of advanced dental complications.
- 10. Is fluoride varnish covered and for which populations (D1206)?
 - a. Column K
 - b. Fields: Not covered/Adults/Children/Pregnant women/Medicaid Expansion/etc., and any qualitative information about the populations covered and frequencies allowed

- c. Source: Medicaid/Medicare/CHIP Services Dental Association (MSDA), MSDA National Profile: Benefits, D1206-Fluoride Varnish Coverage (2019), accessed October 2020, https:// www.msdanationalprofile.com/profiles/2019/national/all/benefits/dental-codes/12?chip=0 (free account creation required to access).
- d. Explanation: It is a preventative measure that would decrease the likelihood of advanced dental complications.
- 11. Fluoride varnish coverage description
 - a. Column L
 - b. Fields: Contains information about what populations are eligible for the benefit as well as frequency limitations to the benefit
 - c. Source: Medicaid/Medicare/CHIP Services Dental Association (MSDA), MSDA National Profile: Benefits, D1206-Fluoride Varnish Coverage (2019), accessed October 2020, https:// www.msdanationalprofile.com/profiles/2019/national/all/benefits/dental-codes/12?chip=0 (free account creation required to access).
- 12. Is fluoride treatment covered and for which populations (D1208)?
 - a. Column M
 - b. Fields: Not covered/Adults/Children/Pregnant women/Medicaid Expansion/etc., and any qualitative information about the populations covered and frequencies allowed
 - c. Source: Medicaid/Medicare/CHIP Services Dental Association (MSDA), MSDA National Profile: Benefits, D1208-Fluoride Treatment Coverage (2019), accessed October 2020, https://www. msdanationalprofile.com/profiles/2019/national/all/benefits/dental-codes/11?chip=0 (free account creation required to access).
 - d. Explanation: It is a preventative measure that would decrease the likelihood of advanced dental complications.
- 13. Fluoride treatment coverage description
 - a. Column N
 - b. Contains information about what populations are eligible for the benefit as well as frequency limitations to the benefit
 - c. Source: Medicaid/Medicare/CHIP Services Dental Association (MSDA), *MSDA National Profile: Benefits, D1208-Fluoride Treatment Coverage* (2019), accessed October 2020, https://www .msdanationalprofile.com/profiles/2019/national/all/benefits/dental-codes/11?chip=0 (free account creation required to access).
- 14. Is silver diamine fluoride application covered and for which populations (D1354)?
 - a. Column O
 - b. Fields: Not covered/Adults/Children/Pregnant women/Medicaid Expansion/etc., and any qualitative information about the populations covered and frequencies allowed

- c. Source: Medicaid/Medicare/CHIP Services Dental Association (MSDA), MSDA National Profile: Benefits, Silver Diamine Fluoride (2019), accessed October 2020, https://www .msdanationalprofile.com/profiles/2019/national/all/policy/silver-diamine-flouride (free account creation required to access).
- d. Explanation: It is a preventative measure that would decrease the likelihood of advanced dental complications.
- 15. Silver diamine fluoride application coverage description
 - a. Column P
 - b. Contains information about what populations are eligible for the benefit as well as frequency limitations to the benefit
 - c. Source: Medicaid/Medicare/CHIP Services Dental Association (MSDA), MSDA National Profile: Benefits, Silver Diamine Fluoride (2019), accessed October 2020, https://www .msdanationalprofile.com/profiles/2019/national/all/policy/silver-diamine-flouride (free account creation required to access).
- 16. State FMAP Fiscal Year 2021 rates
 - a. Column Q
 - b. Fields: Percentages
 - c. Source: Kaiser Family Foundation, Federal Medical Assistance Percentage (FMAP) for Medicaid and Multiplier, FY 2021, accessed September 29, 2021, https://www.kff.org/medicaid/state -indicator/federal-matching-rate-and-multiplier/?currentTimeframe=0&sortModel=%7B%22colld %22:%22Location%22,%22sort%22:%22asc%22%7D.
 - d. Explanation: Federal Medical Assistance Percentage (FMAP) is the rate of federal Medicaid money allocated to each state. This is used in T-MSIS analysis. *Note*: These rates do not include the 6.2 percent increase as legislated in the Families First Coronavirus Response Act (FFCRA).
- 17. 2018 mean hourly wage for general dentists
 - a. Column R
 - b. Field: Dollar (\$) amount
 - c. Source: Bureau of Labor Statistics, *Occupational Employment and Wage Statistics, State* (May 2018), https://www.bls.gov/oes/tables.htm.
 - d. Explanation: This information was captured to create average weights for fees across states.
- 18. 2018 annual median wage for general dentists
 - a. Column S
 - b. Field: Dollar (\$) amount
 - c. Source: Bureau of Labor Statistics, *Occupational Employment and Wage Statistics, State* (May 2018), https://www.bls.gov/oes/tables.htm.

- 19. Buy-in for working people with disabilities
 - a. Column T
 - b. Fields: Yes, No
 - c. Source: M. Musumeci, P. Chidambaram, and M. O'Malley Watts, Appendix Table 1: State Adoption of Key Option Pathways to Full Medicaid Eligibility Based on Old Age or Disability, 2018 (Washington, DC: Kaiser Family Foundation, 2020), https://www.kff.org/report-section /medicaid-financial-eligibility-for-seniors-and-people-with-disabilities-findings-from-a-50-state -survey-appendix-tables/.
 - d. Explanation: Many state Medicaid programs allow individuals with disabilities who are under the age of sixty-five years who earn more than the allowable amount under Medicaid to purchase Medicaid coverage by paying premiums (https://www.dol.gov/sites/dolgov/files/odep /topics/medicaidbuyinqaf.pdf). These programs allow individuals with disabilities to work and retain Medicaid health benefits. Many states will temporarily allow recipients to stay on the program after losing employment (e.g., for six months), allowing participants in this Medicaid option to retain Medicaid while they reapply for Supplemental Security Income or seek other employment. In states with buy-in programs, more people with disabilities have opportunities to be covered by state Medicaid programs.

Waivers

Detailed waiver review methodology

NCD reviewed waiver programs only for states that were not classified as having comprehensive adult dental benefits in 2018. For 1915 waivers, NCD reviewed approved waiver applications available on the CMS website.¹⁴¹ However, 1115 waivers did not follow a standardized format; therefore, some columns have missing fields. For information about 1115 waivers, several documents available on the CMS website were reviewed, including quarterly reports, CMS approval letters, and fact sheets. Only the most recent versions of waiver materials listed on CMS were reviewed, as prior versions of waiver materials were not consistently available across all states. NCD also cross-checked CMS information with information from MSDA survey results from 2019. When MSDA data indicated that a state has dental coverage via waivers (column B), NCD expanded the search of the state's waivers to include pending waiver applications (e.g., Utah). NCD did not review expired or terminated waivers. The 1915 waiver applications also contain standardized information about the number of people the waiver will serve per year of the approval period and the cap on the monetary amount they will spend on dental services, so these were collected as well from waiver reviews for 1915 waiver programs.

- 20. MSDA: Dental programs operating under Medicaid waiver
 - a. Column B
 - b. Fields: 1115, 1915(b), 1915(c)

- c. Source: Medicaid/Medicare/CHIP Services Dental Association (MSDA), 2019 National: Policy. Dental Programs Operating Under Medicaid Waiver (2019), accessed October 2020, https:// www.msdanationalprofile.com/profiles/2019/national/all/policy/medical-waivers (free account creation required to access).
- d. Explanation: States self-reported this measure and indicated whether the waiver was 1115, 1915(b), 1915(c), combination, or left blank.
- 21. Waiver name
 - a. Column C
- 22. Waiver type
 - a. Column D
 - b. Fields: For example, 1115, 1915(b), 1915(c), etc.
- 23. Does the waiver provide dental coverage for adults with I/DD beyond that covered for the general adult population?
 - a. Column E
 - b. Fields: Y/N
 - c. Note: Maryland provides dental care for adults ages twenty-one to sixty-four years who are dually eligible for Medicaid and Medicare through a pilot dental program. This is not specific to adults with I/DD and, thereby, was not counted as a waiver program for 2018 T-MSIS analysis. The fee schedule for this program is available at https://health.maryland.gov/mmcp/Documents/Overview.pdf.
- 24. Does the waiver provide dental coverage for the general adult population?
 - a. Column F
 - b. Fields: Y/N
- 25. Was the waiver in effect in 2018?
 - a. Column G
 - b. Fields: Y/N
 - c. Marked as Y if 2018 fell between the waiver approval date of initial application and the waiver expiration date. This was used in analysis of 2018 T-MSIS data.
- 26. Initial application/approval date
 - a. Column H
 - b. On CMS website
- 27. Date the latest approved/pending application was effective
 - a. Column I
 - b. On CMS website

- 28. Waiver expiration date
 - a. Column J
 - b. On CMS website
- 29. Approval period
 - a. Column K
 - b. For 1915 waivers, this information is in Section 1C of approved waiver applications.
- 30. Number of people served by the waiver
 - a. Column L
 - b. For 1915 waivers, this information is in Appendixes B and J of approved waiver applications.
- 31. Cost cap per waiver participant per year for dental services covered in the waiver plan
 - a. Column M
 - b. For 1915 waivers, this information is usually in Appendix C of approved waiver applications.
- 32. Dental services covered under the waiver
 - a. Column N
 - b. For 1915 waivers, this information is usually in Appendix C of approved waiver applications.
- 33. Populations granted expanded dental benefits under the waiver
 - a. Column O
 - b. For 1915 waivers, this information is usually in the waiver description and Appendix B of approved waiver applications.
- 34. Other notes and resources
 - a. Column P

Detailed steps for determining whether a waiver covered dental benefits for the general adult population or the adult population with I/DD were as follows:

- 1. If at least one term listed under items a and b appeared in the waiver text, they were flagged for further review:
 - a. "Intellectual disability"/"Developmental disability"/"Mental retardation"/"Autism"
 - In 1915 waiver applications/renewals, there is usually a grid of populations that are the "target group" for the waiver in Appendix B (covered populations) or sometimes populations included/excluded are listed in Part I: E, "Populations Included in Waiver."
 - b. "Oral health" (space before "oral")/"Dental"/"Dentistry"
 - i. Also in 1915 waiver applications, Appendix C (covered services) contains information about any benefits included in the waiver program.

- 2. If oral health and I/DD search terms were present, the approved waiver application materials were reviewed in depth for the above information.
- 3. If the waiver specifically named the I/DD population as eligible for oral health benefits under the waiver, column E was marked as "Y", as providing the I/DD population with additional dental benefits. Otherwise, the field was marked "N". Sometimes I/DD populations are specifically excluded in some waivers (e.g., Indiana), which would also require "N" within this column.
- 4. The waiver was marked as "Y" in column F only if the waiver extended oral health benefits beyond the state plan for the general adult population.

Medicaid Fee-for-Service Fee Schedules

- 1. NASHP classification of adult dental benefit coverage in Medicaid
 - a. Column B
 - b. Source: National Academy for State Health Policy, State Medicaid Coverage of Dental Services for the General Adult and Pregnant Populations, accessed September 22, 2021, https:// www.nashp.org/state-medicaid-coverage-of-dental-services-for-general-adult-and-pregnant -populations/.
- 2. Date of input into spreadsheet
 - a. Column C
- 3. Date of fee schedule
 - a. Column D
- 4. Medicaid maximum fee for service fees for twenty-six relevant CDT codes for adult dental services
 - a. Columns E-AC
 - b. Frequency limitations for the below relevant twenty-six CDT codes
 - c. Columns AD-BB
- 5. Was a separate fee schedule for individuals with intellectual disabilities found?
 - a. Column BC
 - b. While this was not specifically sought for by NCD researchers, it was recorded when researchers came across a separate fee schedule for individuals with I/DD, usually only available if the state has a waiver granting additional or expanded dental benefits to adults with I/DD in the state.
- 6. Notes
 - a. Column BD
 - b. Provides some clarity on fee schedule or additional information about fees within the sheet

Methodological notes on fee schedules

- Fees are for FFS dental benefits to the general adult population unless otherwise noted. It was assumed that for states where the fee schedule was not clear about whether the rates were for children or adults that the rates were the same for both populations.
- States without a Medicaid dental benefit for the general adult population do not publish a Medicaid fee schedule for dental services, and the FFS are listed as n/a or not applicable in these states.
- Frequency limitations related to relevant CDT codes were not found for New Mexico, Oregon, Tennessee, or Virginia.
- Actual frequency limitations and fees may vary depending on whether dental services are delivered via managed care organizations and may differ between managed care organizations, if there are multiple.

Medicaid Fee Schedule and Frequency Sources

- 1. Link to fee schedule
 - a. Column B
 - b. The latest version of the Medicaid fee schedule was referenced.
- 2. Link to provider manual or other frequency limitation source
 - a. Column C
 - b. Frequency limitations were not always stated within the fee schedule; thus, sources for the frequency limitations often came from Medicaid dental provider manuals, state statutes, or state websites.
- 3. Notes
 - a. Column D
 - b. Provides additional information about methods and approach

CDT Code Descriptors

This tab contains the relevant codes and descriptions of CDT codes for which fees and frequency limitations were collected in the Medicaid fee-for-service fee schedules. Codes that begin with D0 are for diagnostic services, D1 = preventive, D2 = endodontics, D4 = periodontics, and D9 = adjunctive general services.

- 1. D0120 Periodic oral evaluation—established patient
- 2. D0140 Limited oral evaluation-problem focused
- 3. D0150 Comprehensive oral evaluation-new or established patient
- 4. D0220 Intraoral—periapical first radiographic image

- 5. D0230 Intraoral—periapical each additional radiographic image
- 6. D0274 Bitewings-four radiographic images
- 7. D1110 Prophylaxis—adult
- 8. D1206 Topical application of fluoride varnish
- 9. D1208 Topical application of fluoride—excluding varnish
- 10. D1310 Nutritional counseling for control of dental disease
- 11. D1330 Oral hygiene instructions
- 12. D1354 Interim caries arresting medicament application-per tooth
- 13. D1355 Caries preventive medicament application-per tooth
- 14. D2391 Resin-based composite—one surface, posterior
- 15. D2392 Resin-based composite-two surfaces, posterior
- 16. D4910 Periodontal maintenance
- 17. D9410 House/extended care facility call
- D9430 Office visit for observation (during regularly scheduled hours)—no other services performed
- 19. D9920 Behavior management, by report
- 20. D9991 Dental case management—addressing appointment compliance barriers
- 21. D9992 Dental case management—care coordination
- 22. D9993 Dental case management-motivational interviewing
- 23. D9994 Dental case management—patient education to improve oral health literacy
- 24. D9995 Teledentistry—synchronous; real-time encounter
- 25. D9996 Teledentistry—asynchronous; information stored and forwarded to dentist for subsequent review
- 26. D9997 Dental case management-patients with special health care needs

Source: Current Dental Terminology (Chicago: American Dental Association, 2021).

Appendix D: *ICD-10* Diagnosis Codes for Autism Spectrum Disorder, Intellectual Disability and Related Conditions, Cerebral Palsy, and Other Developmental Delays

The Transformed Medicaid Statistical Information System (T-MSIS) sample consisted of adults with intellectual and developmental disabilities (I/DD). If a claim in T-MSIS had one or more of the following *International Classification of Diseases (ICD)* codes, the person associated with the claim was considered someone with an I/DD.

E78.71, E78.72	Barth syndrome
F70.0, F70.1, F70.8, F70.9	Mild mental retardation
F71, F71.0, F71.1, F71.8, F71.9	Moderate mental retardation
F72, F72.0, F72.1, F72.8, F72.9	Severe mental retardation
F73, F73.0, F73.1, F73.8, F73.9	Profound mental retardation
F78, F78.0, F78.1, F78.8, F78.9	Other mental retardation
F79, F79.0, F79.1, F79.8, F79.9	Unspecified mental retardation
F81.9	Developmental disorder unspecified, scholastic skills
F82	Specific developmental disorder of motor function
F84.0	Autistic disorder
F84.1	Atypical autism
F84.2	Rett's syndrome
F84.3, F84.4	Pervasive developmental disorder
F84.5	Asperger's syndrome
F84.8	Other pervasive developmental delay
F84.9	Pervasive developmental delay not otherwise specified
F88	Other disorders of psychological development
F89	Unspecified disorder of psychological development

(continued)

G80.0, G80.1, G80.2, G80.3, G80.4, G80.8, G80.9	Cerebral palsy
P04.3	Fetal alcohol syndrome
Q86.0	Congenital malformation syndrome due to exogenous factors
Q86.1	Fetal hydantoin syndrome (primarily physical, may include mild developmental disability)
Q86.2	Dysmorphism due to warfarin
Q86.8	Other congenital malformation, unknown cause
Q87.0	Congenital malformation primarily affecting the face
Q87.1	Other specified congenital malformation syndromes affecting multiple systems
Q87.11	Prader-Willi syndrome
Q87.19, Q87.2, Q87.3, Q87.5, Q87.8	Other specified congenital malformation syndromes affecting multiple systems
Q87.81	Alport syndrome (may include ID)
Q87.89	Other specified congenital malformation syndromes, not elsewhere classified
Q89.7	Multiple congenital malformations, not otherwise specified
Q89.8	Other specified congenital malformation syndromes affecting multiple systems
Q90.0, Q90.1, Q90.2, Q90.9	Down's syndrome
Q91.0, Q91.1, Q91.2, Q91.3, Q91.4, Q91.5, Q91.6, Q91.7	Edward's syndrome and Patau's syndrome
Q92.0, Q92.1, Q92.2, Q92.5, Q92.7, Q92.8, Q92.9	Trisomy
Q92.61	Marker chromosomes in normal individual
Q92.62	Marker chromosomes in abnormal individual
Q93.0, Q93.1, Q93.2, Q93.3, Q93.4, Q93.5, Q93.51, Q93.8, Q93.1, Q93.2, Q93.529, Q93.6, Q93.7, Q93.8, Q93.81, Q93.88, Q93.89, Q93.9	Monosomies and deletions from autosomes, not elsewhere classified
Q95.2	Balanced autosomal rearrangement in abnormal individual
Q95.3	Balanced sex autosomal rearrangement in abnormal individual
Q99.2	Fragile X

Appendix E: Details About T-MSIS Sample

The table displays the number of people in the 2018 Transformed Medicaid Statistical Information System (T-MSIS) population and for the T-MSIS sample analyzed for this study. Column A displays the number of adults with intellectual and developmental disabilities (I/DD) in the sample analyzed for this study. Adults with I/DD were randomly selected within each state from the population of adults with I/DD identified in T-MSIS. Column B displays the number of adults with I/DD in the 2018 T-MSIS population. Column C is the ratio of column A to column B, converted into a percentage. Column C shows the percentage of adults with I/DD in each states' T-MSIS population who were randomly selected for the T-MSIS sample for this study. Column D shows the percentage of all adults, by state, in the T-MSIS population who were identified as having an I/DD in 2018.

State	A. Adults with I/DD in sample	B. Adults with I/DD in population	C. Percent of sample in population	D. Percent of Medicaid recipients in each state who had an I/DD				
Alabama	13,622	13,623	100	3.64				
Alaska	2,558	2,558	100	2.41				
Arizona	16,915	21,145	80	1.78				
Arkansas	12,562	12,564	100	2.11				
California	72,543	145,095	50	1.57				
Colorado	11,872	11,872	100	1.27				
Connecticut	13,661	17,078	80	2.86				
Delaware	4,323	4,323	100	2.78				
District of Columbia	3,106	3,107	100	1.59				
Florida	27,530	34,413	80	1.97				
Georgia	20,033	25,041	80	2.89				
Hawaii	3,489	3,489	100	1.43				
Idaho	6,960	6,960	100	5.87				
Illinois	34,602	43,262	80	2.35				
Indiana	15,150	18,937	80	1.98				
lowa	13,161	13,167	100	3.24				
Kansas	7,374	7,374	100	4.76				

(continued)

State	A. Adults with I/DD in sample	B. Adults with I/DD in population	C. Percent of sample in population	D. Percent of Medicaid recipients in each state who had an I/DD				
Kentucky	14,817	18,524	80	1.93				
Louisiana	13,849	17,311	80	1.74				
Maine	8,818	8,818	100	5.37				
Maryland	20,260	25,326	80	2.92				
Massachusetts	30,267	37,835	80	2.92				
Michigan	34,658	43,322	80	2.53				
Minnesota	26,576	33,227	80	4.86				
Mississippi	11,304	11,305	100	3.55				
Missouri	20,574	25,720	80	5.33				
Montana	3,149	3,150	100	1.84				
Nebraska	3,618	3,619	100	3.50				
New Hampshire	5,554	5,555	100	4.07				
New Jersey	24,527	30,667	80	2.70				
New Mexico	7,086	7,087	100	1.39				
New York	53,855	107,716	50	2.56				
Nevada	6,288	6,288	100	1.36				
North Carolina	26,363	32,956	80	3.49				
North Dakota	2,342	2,342	100	6.33				
Ohio	38,885	64,814	60	3.37				
Oklahoma	10,966	10,966	100	3.12				
Oregon	10,526	10,526	100	1.46				
Pennsylvania	38,033	63,397	60	3.19				
Rhode Island	5,380	5,381	100	2.41				
South Carolina	13,186	16,482	80	3.12				
South Dakota	3,683	3,684	100	7.93				
Tennessee	16,114	20,144	80	2.41				
Texas	33,230	55,389	60	3.52				
Utah	7,600	7,600	100	5.16				
Vermont	4,362	4,362	100	4.33				
Virginia	17,816	22,270	80	4.51				
Washington	12,559	15,700	80	1.32				
West Virginia	7,522	7,522	100	1.91				
Wisconsin	14,632	18,291	80	2.50				
Wyoming	2,960	2,960	100	11.01				

Appendix F: Developmental Disabilities Agency Leader Questionnaire Responses About Barriers to Oral Health

The following table shows which states responded to the Developmental Disability Agency Questionnaire and the types of issues they cited within the questionnaire as barriers to oral health care for adults with intellectual and developmental disabilities (I/DD) in their state. The original question text was: "Q12 From your perspective, what are the main barriers to oral health care for adults with I/DD in your state?"

Psychosocial Barriers	I	I	≻	I	Ι	Ι	Ι	Ι	≻	Ι	Ι	Ι	I	I	Ι	Ι	I	Ι	Ι	Ι	Ι	Ι	Ι	Ι
Accessibility	ı	I	Ι	I	Ι	Ι	I	I	I	Ι	Ι	I	I	Ι	I	I	I	Ι	Ι	Ι	I	I	Ι	I
Specialized Care	I	Ι	≻	I	I	Ι	≻	I	≻	≻	I	≻	≻	Ι	I	≻	Ι	I	≻	Ι	Ι	I	Ι	I
Low Reimbursement Rate	I	Ι	Ι	Ι	Ι	Ι	Ι	Ι	Ι	Ι	Ι	Ι	≻	Ι	Ι	Ι	Ι	Ι	≻	Ι	Ι	I	Ι	I
Lack of Providers Who Accept Medicaid	I	Ι	I	I	I	≻	I	I	I	I	I	I	I	I	I	≻	I	I	I	I	I	I	I	I
Lack of Providers Trained to Work with Patients with I/DD	I	I	I	I	I	≻	I	I	I	≻	I	≻	I	Ι	I	I	I	I	≻	I	≻	I	I	I
Lack of Funds	I	I	I	I	I	I	I	I	I	I	I	I	I	I	I	I	I	I	I	I	≻	I	I	I
Medicaid Coverage Limits	I	Ι	≻	I	I	Ι	I	Ι	I	Ι	≻	≻	Ι	Ι	Ι	Ι	Ι	I	I	I	I	I	Ι	I
State Responded Transportation	I	I	≻	Ι	Ι	Ι	I	I	I	Ι	Ι	Ι	I	Ι	I	≻	I	Ι	Ι	I	I	I	Ι	Ι
Responded	z	≻	≻	z	z	≻	≻	z	≻	≻	≻	≻	≻	z	z	≻	z	z	≻	z	≻	z	z	z
State	AL	AK	AZ	AR	CA	00	ст	DE	DC	Ŀ	ВA	Ŧ	₽	-	z	₹	KS	Ϋ́	P	ME	MD	MA	۲	MN

I	I	I	~	I	I	I	I	I	I	I	Ι	I	I	I	I	I	I	≻	I	I	I	≻	I	I	I	I	വ
I	I	I	I	I	I	I	I	1	I	I	I	I	I	I	I	I	I	I	I	I	I	≻	I	I	I	I	-
I	I	I	I	I	I	I	I	I	I	I	I	I	I	≻	I	I	I	I	I	I	≻	I	I	≻	Ι	Ι	11
I	I	I	I	I	I	I	I	I	I	I	I	≻	I	I	I	I	I	I	I	I	I	I	≻	I	I	I	4
I	≻	I	1	≻	I	≻	I	≻	I	I	I	I	I	I	≻	I	I	I	I	I	≻	I	≻	I	I	I	6
I	I	I	I	≻	I	I	I	≻	≻	Ι	≻	≻	I	≻	≻	I	I	Ι	I	I	Ι	≻	I	I	I	Ι	13
I	I	I	I	I	≻	I	I	I	I	Ι	Ι	I	I	I	I	I	I	I	I	I	≻	I	I	I	I	I	ო
I	Ι	I	I	≻	I	I	I	I	I	Ι	Ι	I	I	Ι	≻	I	I	Ι	I	Ι	≻	Ι	Ι	Ι	Ι	Ι	9
I	I	I	I	I	I	I	I	I	I	I	I	I	I	I	I	I	I	I	I	I	I	I	I	I	I	I	2
z	≻	z	≻	≻	≻	≻	z	≻	≻	z	~	~	z	≻	~	z	z	~	z	z	~	~	~	~	z	z	28*
MS	MO	ΜT	ЯR	N	HN	ſŊ	MN	У	NC	QN	НО	УÓ	OR	PA	R	sc	SD	NT	Ϋ́	UT	ŗ	٨A	MA	\sim	M	٨	Total

Medicaid Oral Health Coverage for Adults with Intellectual & Developmental Disabilities 91

Endnotes

- U.S. Department of Health and Human Services, National Institutes of Health, National Institute of Dental and Craniofacial Research (NIDCR), Oral Health in America: A Report of the Surgeon General (Rockville, MD: U.S. Department of Health and Human Services, 2000), https://www.nidcr.nih.gov/sites/default/files/2017-10 /hck1ocv.%40www.surgeon.fullrpt.pdf.
- 2 As a twenty-year follow-up to the 2000 seminal Oral Health in America: A Report of the Surgeon General, NIDCR will release the new report Oral Health in America: Advances and Challenges in the fall of 2021. https:// www.nidcr.nih.gov/news-events/nidcr-news/2021/nidcr-director-oral-health-in-america. The report release was pending during the drafting of this report.
- 3 My Smile Matters (Albertson, NY: The Viscardi Center, Project Accessible Oral Health, 2020).
- 4 P.L. Anders and E.L. Davis, "Oral Health of Patients with Intellectual Disabilities: A Systematic Review," *Special Care in Dentistry* 30, no. 3 (2010): 110–17.
- 5 L.V. Buda, "Ensuring Maintenance of Oral Hygiene in Persons with Special Needs," *Dental Clinics of North America* 60 (2016): 593–604.
- 6 J.P. Morgan, P.M. Minihan, P.C. Stark, M.D. Finkelman, K.E. Yantsides, A. Park, C.J. Nobles, W. Tao, and A. Must, "The Oral Health Status of 4,732 Adults with Intellectual and Developmental Disabilities," *Journal of the American Dental Association* 143, no. 8 (2012): 838–46.
- 7 C.A. Okoro, N.D. Hollis, A.C. Cyrus, and S. Griffin-Black, "Prevalence of Disabilities and Health Care Access by Disability Status and Type Among Adults—United States, 2016," *Morbidity and Mortality Weekly Report* 67, no. 32 (2018): 882–87, http://dx.doi.org/10.15585/mmwr.mm6732a3.
- 8 How Many People with Intellectual or Developmental Disabilities Live in the United States? (Minneapolis: University of Minnesota, Residential Information Systems Project [RISP], Research and Training Center on Community Living, Institute on Community Integration, 2020), https://risp.umn.edu.
- 9 L.L. Anderson, S.A. Larson, S. Mapel Lentz, and J. Hall-Lande, "A Systematic Review of U.S. Studies on the Prevalence of Intellectual or Developmental Disabilities Since 2000," *Intellectual and Developmental Disabilities* 57, no. 50 (2019): 421–38, https://doi.org/10.1352/1934-9556-57.5.421.
- 10 U.S. Department of Health and Human Services, National Institutes of Health, National Institute of Child Health and Human Development. *About Intellectual and Developmental Disabilities (IDDs)* (Rockville, MD: NICHD: Office of Communications, 2021), https://www.nichd.nih.gov/health/topics/idds/conditioninfo/default.
- 11 G.A. Livermore, M. Bardos, and K. Katz, "Supplemental Security Income and Social Security Insurance Beneficiaries with Intellectual Disability," *Social Security Bulletin* 77, no. 1 (2017), https://www.ssa.gov/policy /docs/ssb/v77n1/v77n1p17.html.
- 12 R. Rautemaa, A. Lauhio, M.P. Cullinan, and G.J. Seymour, "Oral Infections and Systemic Disease—An Emerging Problem in Medicine," *Clinical Microbiology and Infection* 13, no. 11 (2007): 1041–47.
- 13 D.M. Rapalo, J.L. Davis, P. Burtner, and E.D. Bouldin, "Cost as a barrier to dental care among people with disabilities: A report from the Florida behavioral risk factor surveillance system," *Special Care in Dentistry* 30, no. 4 (2010): 133–39.
- 14 U.S. Department of Health and Human Services, National Institutes of Health, National Institute of Dental and Craniofacial Research, Oral Health in America: A Report of the Surgeon General (Rockville, MD: U.S. Department of Health and Human Services, 2000), https://www.nidcr.nih.gov/sites/default/files/2017-10 /hck1ocv.%40www.surgeon.fullrpt.pdf.

- 15 Morgan et al., "The Oral Health Status of 4,732 Adults," 838-46.
- 16 H.S. Kaye, "Disability-related Disparities in Access to Health Care Before (2008–2010) and After (2015–2017) the Affordable Care Act," *American Journal of Public Health* 109 (2019): 1015–21, https://doi.org/10.2105 /AJPH.2019.305056.
- 17 W. Horner-Johnson and K. Dobbertin, "Dental Insurance and Dental Care Among Working-age Adults: Differences by Type and Complexity of Disability," *Journal of Public Health Dentistry* 76, no. 4 (2016): 330–39, https://doi.org/10.1111/jphd.12160.
- 18 W. Horner-Johnson, K. Dobbertin, and E. Beilstein-Wedel, "Disparities in Dental Care Associated with Disability and Race and Ethnicity," *Journal of the American Dental Association* 146, no. 6 (2015): 366–74, https://doi.org/10.1016/j.adaj.2015.01.024.
- 19 Z. Bayarsikhan, S. Cruz, J. Neff, and D. Chi, "Transitioning from Pediatric Care to Adult Care for Adolescents with Special Health Care Needs: Dentist Perspectives (Part 2)," *Pediatric Dentistry* 37, no. 5 (2015): 447–51.
- 20 M.J. Davis, "Issues in Access to Oral Health Care for Special Care Patients," *Dental Clinics of North America* 53 (2009): 169–81.
- 21 H. Koball, K. Ahluwalia, S. Setty, and C. Fosse, Addressing Barriers to Oral Health and Health Care for Adults with Intellectual and Developmental Disabilities in New Jersey, Five-Year Plan. (New York: National Center for Children in Poverty, 2020), https://www.nccp.org/wp-content/uploads/2020/07/1229.pdf.
- 22 A. Reichard and H.R. Turnbull, "Perspectives of Physicians, Families, and Case Managers Concerning Access to Health Care by Individuals with Developmental Disabilities," *Mental Retardation*, 42 (2004): 181–94, https:// doi.org/10.1352/0047-6765(2004)42<181:popfac>2.0.co;2.
- 23 Still in the Shadows with Their Future Uncertain: A Report on Family and Individual Needs for Disability Supports (FINDS), 2011 (Washington, DC: The Arc, 2011), https://thearc.org/wp-content/uploads/forchapters /FINDS_Report_811a.pdf.
- 24 Kaye, "Disability-Related Disparities in Access to Health Care," 1015–21.
- 25 Centers for Medicare and Medicaid Services (CMS), Historical National Health Expenditure Data: Table 12: Dental Services Expenditures; Levels, Percent Change, and Percent Distribution, by Source of Funds: Selected Calendar Years 1970–2019 (Washington, DC: CMS, 2020), https://www.cms.gov/Research-Statistics-Data -and-Systems/Statistics-Trends-and-Reports/NationalHealthExpendData/NationalHealthAccountsHistorical.
- 26 Centers for Medicare and Medicaid Services (CMS), Dental Care (Washington, DC: CMS), accessed January 6, 2022, https://www.medicaid.gov/medicaid/benefits/dental-care/index.html.
- 27 The CHIP program provides publicly subsidized low-cost health insurance to low-income children and families who have incomes too high to qualify for Medicaid.
- 28 See Medicaid Oral Health Policy Database and Table 2 in this report.
- 29 In CMS's guidance for states regarding the Medicaid Managed Care Contract, it is stated that the "CMS does not require that state Medicaid agencies make their contracts with manage care organizations publicly available." Centers for Medicare and Medicaid Services. *The State Guide to CMS Criteria for Medicaid Managed Care Contract Review and Approval* (Washington, DC: CMS, 2017), https://www.medicaid.gov /sites/default/files/2020-02/mce-checklist-state-user-guide.pdf. Additionally, the November 13, 2020, *Federal Register* notice of final rule, Medicaid Program; Medicaid and Children's Health Insurance (CHIP) Program, states". . . some states and managed care plans have expressed concern about, and been hesitant to submit, certain financial data—namely, the allowed amount and the paid amount. Some managed care plans consider this information to be proprietary and inappropriate for public disclosure. We explained in the proposed rule that we understand their concern but emphasize the importance of these data for proper monitoring and administration of the Medicaid program, particularly for capitation rate setting and review, financial management, and encounter data analysis." Centers for Medicare and Medicaid Services, "Medicaid Program; Medicaid and Children's Health Insurance Program (CHIP) Managed Care," *Federal Register* 85 FR 72754 (November 13, 2020): 72754–844, https://www.federalregister.gov/documents/2020/11/13/2020-24758 /medicaid-program-medicaid-and-childrens-health-insurance-program-chip-managed-care.

- 30 E. Hinton, R. Rudowitz, L. Stolyar, and N. Singer, 10 Things to Know About Medicaid Managed Care (Washington, DC: Kaiser Family Foundation, 2020), https://www.kff.org/medicaid/issue-brief/10-things -to-know-about-medicaid-managed-care/.
- 31 *Total Medicaid MCO Enrollment* (Washington, DC: Kaiser Family Foundation, 2018), https://www.kff.org/other /state-indicator/total-medicaid-mco-enrollment/?currentTimeframe=0&sortModel=%7B%22colld%22:%22 Location%22,%22sort%22:%22asc%22%7D.
- 32 Mathematica, *Medicaid Managed Care Enrollment and Program Characteristics* (Washington, DC: Centers for Medicare and Medicaid Services, 2020), https://www.medicaid.gov/state-overviews/scorecard/how-states -deliver-care-medicaid/index.html.
- 33 Hinton et al., 10 Things to Know About, 2020.
- 34 N. Gupta, C. Yarbrough, M. Vujicic, A. Blatz, and B. Harrison, *Medicaid Fee-For-Service Reimbursement Rates for Child and Adult Dental Care Services for All States, 2016* (Chicago: Health Policy Institute, American Dental Association, 2017), http://www.ada.org/~/media/ADA/Science%20and%20Research/HPI/Files/HPIBrief _0417_1.pdf.
- 35 Gupta et al., Medicaid Fee-For-Service Reimbursement, 2017.
- 36 American Dental Association, "Snapshots of American Dentistry," 2020. https://www.ada.org/publications /ada-news/2020/september/snap-september-21-2020.
- 37 Gupta et al., Medicaid Fee-For-Service Reimbursement, 2017.
- 38 Emergency Department Visits for Dental Conditions—A Snapshot (Chicago: Health Policy Institute, American Dental Association, 2019), https://www.ada.org/-/media/project/ada-organization/ada/ada-org/files /resources/research/hpi/hpigraphic_0420_1.pdf?rev=2912d9465aef4958882a485ae5f00665&hash =4B00090BAF2BC8FCBEC83FE9B191F13B.
- 39 Report published by Agency for Healthcare Research and Quality (AHRQ). P.L. Owens, R.J. Manski, and A.J. Weiss, *Emergency Department Visits Involving Dental Conditions, 2018*, Statistical Brief 280 (Rockville, MD: AHRQ, 2020), https://hcup-us.ahrq.gov/reports/statbriefs/sb280-Dental-ED-Visits-2018.pdf.
- 40 M.W. Seitz, S. Listl, A. Bartols, I. Schubert, K. Blaschke, C. Haux, and M.M. Van Der Zande, "Current Knowledge on Correlations Between Highly Prevalent Dental Conditions and Chronic Diseases: An Umbrella Review," *Preventing Chronic Disease* 16 (2019) 180641. http://dx.doi.org/10.5888/pcd16.180641.
- 41 K. Nasseh, M. Vujicic, and M. Glick, "The Relationship Between Periodontal Interventions and Healthcare Costs and Utilization," *Health Economics* 26, no. 4 (2017): 519–27, https://doi.org/10.1002/hec.3316.
- 42 M. Vujicic, R. Starkel, and B. Harrison, *Estimating the Cost of Introducing Comprehensive Adult Medicaid Dental Benefits in Virginia* (Chicago: Health Policy Institute, American Dental Association, 2020), https://vahealthcatalyst.org/wp-content/uploads/2020/02/HPI-Report-with-Intro-Letter_Update.pdf.
- 43 K.D. Smith, *Implementing a Medicaid Dental Benefit for Adults with Disabilities Can Yield Significant Cost Savings* (Austin: Texas Health Institute, 2021).
- 44 M. Vujicic, R. Starr, D. Fujii, R. Starkel, and B. Harrison, *Estimating the Cost of Introducing Comprehensive Adult Medicaid Dental Benefits in Hawaii* (Chicago: Health Policy Institute, American Dental Association, 2020), https://www.ada.org/-/media/project/ada-organization/ada/ada-org/files/resources/research/hpi /hpibrief_0220_1.pdf.
- 45 J. Tilly, Oral Health's Relationship to Disease and Options for Expanding Services for Older Adults and Adults Who Have Disabilities (Washington, DC: U.S. Department of Health and Human Services, Administration for Community Living, Center for Policy and Evaluation, 2016).
- 46 Implementing a Dental Benefit for Adults with Disabilities Can Yield Significant Cost Savings (Austin: Texas Health Institute, 2021), https://www.texashealthinstitute.org/uploads/3/9/5/2/39521365/oral_health_brief-_____implementing_a_medicaid_dental_benefit_for_adults_with_disabilities_digital.pdf.
- 47 D. Alexander and M. Schnell, *The Impacts of Physician Payments on Patient Access, Use, and Health* (Cambridge, MA: National Bureau of Economic Research, 2019), https://www.nber.org/system/files /working_papers/w26095/w26095.pdf. M. Candon, S. Zuckerman, D. Wissoker, B. Saloner, G.M. Kenney,

K. Rhodes, and D. Polsky, "Declining Medicaid Fees and Primary Care Appointment Availability for New Medicaid Patients," *JAMA Internal Medicine*, 178, no. 1 (2018): 145, https://doi.org/10.1001/jamainternmed.2017.6302; California Legislature's Nonpartisan Fiscal and Policy Advisor, *Improving Access to Dental Services for Individuals with Developmental Disabilities* (Sacramento: Legislative Analyst's Office, 2018), https://lao.ca.gov /Publications/Report/3884.

- 48 Impact of Increased Dental Reimbursement Rates on Husky A-Insured Children, 2006–2011 (Hartford: Connecticut Health Foundation, 2013), https://www.cthealth.org/publication/impact-increased-dental -reimbursement-rates-husky-a-insured-children-2006-2011/.
- 49 D.M. Berwick, T.W. Nolan, and J. Whittington, "The Triple Aim: Care, Health, and Cost," *Health Affairs* (Millwood), 27, no. 3 (2008): 759–69, https://doi.org/10.1377/hlthaff.27.3.759.
- 50 J. Bershadsky and R. L. Kane, "Place of Residence Affects Routine Dental Care in the Intellectually and Developmentally Disabled Adult Population on Medicaid," *Health Services Research* 45, no. 5 (2010): 1376–89, https://onlinelibrary.wiley.com/doi/abs/10.1111/j.1475-6773.2010.01131.x.
- 51 J.M. Chalmers, R.A. Kuthy, E.T. Momany, D.L. Chi, R.A. Bacon, S.D. Lindgren, N.M. Askelson, and P.C. Damiano, "Dental Utilization by Adult Medicaid Enrollees Who Have Indicators of Intellectual and Developmental Disabilities (IDD)," *Special Care in Dentistry* 31, no. 1 (2010): 18–26.
- 52 U.S. Department of Health and Human Services, National Institutes of Health, National Institute of Dental and Craniofacial Research (NIDCR), *Oral Health in America: A Report of the Surgeon General* (Rockville, MD: U.S. Department of Health and Human Services, 2000), https://www.nidcr.nih.gov/sites/default/files/2017-10 /hck1ocv.%40www.surgeon.fullrpt.pdf.
- 53 National Academy for State Health Policy, *State Medicaid Coverage of Dental Services for the General Adult and Pregnant Populations*, accessed September 22, 2021, https://www.nashp.org/state-medicaid-coverage -of-dental-services-for-general-adult-and-pregnant-populations/.
- 54 *Healthy Mouths: Why They Matter for Adults and State Budgets* (Boston: CareQuest Institute for Oral Health, 2020), https://www.carequest.org/system/files/CareQuest-Institute-Health-Mouths-Why-They-Matter-for -Adults-and-State-Budgets-Brief.pdf.
- 55 U.S. Department of Health and Human Services, Office of Inspector General, *Data on Medicaid Managed Care Payments to Providers Are Incomplete and Inaccurate* (Washington, DC: U.S. Department of Health and Human Services, March 2021), https://oig.hhs.gov/oei/reports/OEI-02-19-00180.pdf.
- 56 CMS provided documentation to the project team indicating that the T-MSIS dataset included forty-five million adults in 2018, which represents the number of adults who received Medicaid in 2018. Appendix E provides the sample information by state.
- 57 Action for Dental Health Act of 2018, H.R. 2422, 115th Cong. (2018), https://www.govtrack.us/congress/bills /115/hr2422/summary.
- 58 Action for Dental Health Act of 2018, H.R. 2422, 115th Cong. (2018), https://www.govtrack.us/congress/bills /115/hr2422/summary.
- 59 Initiatives to reduce ED visits for dental visits include multiple approaches to redirecting patients from the ED to dental offices. These include expanding access to care in dental offices and connecting EDs to dental offices. For more information, see Richard Hermann, "Action for Dental Health: Dentists Making a Difference," *New York State Dental Journal* 85, no. 2 (2019).
- 60 For more information, see Richard Hermann, "Action for Dental Health: Dentists Making a Difference," New York State Dental Journal 85, no. 2 (2019). https://www.proquest.com/openview/ca2f5a438b667ce690db c78e8790083d/1?pq-origsite=gscholar&cbl=41679.
- 61 J. Garvin, *Action for Dental Health Act Is Now Law* (Chicago: American Dental Association, 2018), https:// www.wsda.org/news/blog/2018/12/12/action-for-dental-health-act-is-now-law.
- 62 PR Newswire, "NCD Commends ADA Code of Professional Conduct Revisions Facilitating Access for Patients with Disabilities," 2019, accessed January 5, 2021. https://www.prnewswire.com/news-releases /ncd-commends-ada-code-of-professional-conduct-revisions-facilitating-access-for-patients-with-disabilities -300780404.html.

- 63 Current Accreditation Standards (Chicago: Commission on Dental Accreditation, 2019), https://coda.ada.org /en/current-accreditation-standards.
- 64 American Dental Association, *Code on Dental Procedures and Nomenclature (CDT Code)*, accessed September 29, 2021, https://www.ada.org/en/publications/cdt#:~:text=The%20purpose%20of%20the %20CDT,populate%20an%20Electronic%20Health%20Record.
- 65 Gupta et al. Medicaid Fee-for-Service Reimbursement, 2017.
- 66 Impact of Increased Dental Reimbursement Rates on Husky A-Insured Children, 2006–2011 (Hartford: Connecticut Health Foundation, 2013), https://www.cthealth.org/publication/impact-increased-dental -reimbursement-rates-husky-a-insured-children-2006-2011/.
- 67 The capitation rate is the set per member, per month amount that state Medicaid programs pay to MCOs for Medicaid services.
- 68 D. Alexander and M. Schnell, *The Impacts of Physician Payments on Patient Access, Use, and Health* (Cambridge, MA: National Bureau of Economic Research, 2019), https://www.nber.org/system/files/working _papers/w26095/w26095.pdf.
- 69 Candon et al., "Declining Medicaid Fees and Primary Care Appointment Availability," 145.
- 70 California Legislature's Nonpartisan Fiscal and Policy Advisor, Improving Access to Dental Services for Individuals with Developmental Disabilities (Sacramento: Legislative Analyst's Office, 2018), https://lao.ca.gov /Publications/Report/3884.
- 71 *Medicaid Adult Dental Benefits: An Overview* (Hamilton, NJ: Center for Health Care Strategies, Inc., 2019), https://www.chcs.org/media/Adult-Oral-Health-Fact-Sheet_091519.pdf.
- 72 Oral Health and Well-Being Among Medicaid Adults by Type of Medicaid Dental Benefit (Chicago: Health Policy Institute, American Dental Association, 2018), https://www.ada.org/~/media/ADA/Science%20and%20Research /HPI/Files/HPIgraphic_0518_1.pdf?la=en.
- 73 M.K. Choi, "The Impact of Medicaid Insurance Coverage on Dental Service Use," *Journal of Health Economics* 30, no. 5 (2011): 1020–31, https://doi.org/10.1016/j.jhealeco.2011.08.002.
- 74 A. Singhal, P. Damiano, and L. Sabik, "Medicaid Adult Dental Benefits Increase Use of Dental Care, but Impact of Expansion on Dental Services Use Was Mixed," *Health Affairs* 36, no. 4 (2017): 723–32. http://dx.doi.org/10.1377 /hlthaff.2016.0877.
- 75 National Academy for State Health Policy, *State Medicaid Coverage of Dental Services for General Adult and Pregnant Populations* (July 2, 2020), https://www.nashp.org/state-medicaid-coverage-of-dental-services-for -general-adult-and-pregnant-populations/.
- 76 Classification of state Medicaid dental coverage is from National Academy for State Health Policy, *State Medicaid Coverage of Dental Services for General Adult and Pregnant Populations* (2020), accessed September 22, 2021, https://www.nashp.org/state-medicaid-coverage-of-dental-services-for-general-adult-and -pregnant-populations/.
- 77 Waiver information is from the Medicaid Oral Health Policy database, created from NCD's review of Medicaid waiver programs. Classification of state Medicaid dental coverage is from *Medicaid Adult Dental Benefits:* An Overview (Hamilton, NJ: Center for Health Care Strategies, Inc., July 2018), https://www.chcs.org/media /Adult-Oral-Health-Fact-Sheet_072718.pdf.
- 78 2019 National Profile: Policy (Washington, DC: Medicaid/Medicare/CHIP Services Dental Association, 2019), https://www.msdanationalprofile.com/profiles/2019/national/all/policy (free account creation required to access).
- 79 *Provider Payment and Delivery Systems* (Washington, DC: Medicaid and CHIP Payment and Access Commission, 2021), https://www.macpac.gov/medicaid-101/provider-payment-and-delivery-systems/.
- 80 Hinton et al., 10 Things to Know, 2020.
- 81 Percentage of Medicaid Enrollees in Managed Care by State and Eligibility Group, FY 2018 (Washington, DC: Medicaid and CHIP Payment and Access Commission, 2020), https://www.macpac.gov/wp-content /uploads/2015/01/EXHIBIT-30.-Percentage-of-Medicaid-Enrollees-in-Managed-Care-by-State-and-Eligibility -Group-FY-2018.pdf.

- 82 Gupta et al., Medicaid Fee-For-Service Reimbursement, 2017.
- 83 Gupta et al., Medicaid Fee-For-Service Reimbursement, 2017.
- 84 Drawing on prior studies, NCD used CDT codes in the D0000s and D1000s range provided in non-ED, hospital, or ambulatory care settings to identify basic dental care.
- 85 NCD did not include people who received basic dental services in the ED, urgent care setting, or inpatient hospital in these figures to ensure that only people who were not receiving emergency care were included. Only a small percentage of people received preventive services in these settings, based on the T-MSIS analysis.
- 86 C. Yarbrough, M. Vujicic, and K. Nasseh, *Estimating the Cost of Introducing a Medicaid Adult Dental Benefit in 22 States* (Chicago: Health Policy Institute, American Dental Association, 2016), http://www.ada.org/~/media /ADA/Science%20and%20Research/HPI/Files/HPIBrief_0316_1.ashx (free account creation required to access).
- 87 NCD's analysis of 2018 T-MSIS data.
- 88 Analysis of T-MSIS 2018 data, weighted to be nationally representative. For this table, NCD used the 2018 Center for Health Care Strategies' categorizations of state dental benefits, provided in the Medicaid policy database created for this project, to match the date of the T-MSIS data.
- 89 Medicaid Adult Dental Benefits: An Overview (Hamilton, NJ: Center for Health Care Strategies, Inc., July 2018), https://www.chcs.org/media/Adult-Oral-Health-Fact-Sheet_072718.pdf.
- 90 NCD's analysis of 2018 T-MSIS data. For this table, NCD used the 2018 Center for Health Care Strategies' categorization of state Medicaid dental coverage for adults, provided in the MOHPD created for this project to match the date of the T-MSIS data. Details about the MOHPD is available as Appendix C.
- 91 NCD's analysis of 2018 T-MSIS data. For this table, NCD used the 2018 Center for Health Care Strategies' categorizations of state dental benefits, provided in the MOHPD created for this project, to match the date of the T-MSIS data. The classification of waivers is provided in the MOHPD Health Policy database and based on NCD's review of state Medicaid waivers.
- 92 Impact of Increased Dental Reimbursement Rates on Husky A-Insured Children, 2006–2011 (Hartford: Connecticut Health Foundation. 2013), https://www.cthealth.org/publication/impact-increased-dental -reimbursement-rates-husky-a-insured-children-2006-2011/.
- 93 Centers for Medicare and Medicaid Services, The State Guide to CMS Criteria for Medicaid Managed Care Contract Review and Approval (Washington, DC: Centers for Medicare and Medicaid Services, 2017), https:// www.medicaid.gov/sites/default/files/2020-02/mce-checklist-state-user-guide.pdf.
- 94 NCD used location of service in the ED and *ICD-10* codes that indicate a nontraumatic dental condition in the ED, as defined by the American Dental Association on behalf of the Dental Quality Alliance (DQA). *DQA Measure Specifications: Administrative Claims-Based Measures, Ambulatory Care Sensitive Emergency Department Visits for Non-Traumatic Dental Conditions in Adults* (Dental Quality Alliance, American Dental Association, effective 2022 and accessed September 29, 2021), https://www.ada.org/~/media/ADA/DQA /2022_Adult_ED_Visits.pdf?la=en (free account creation required to access).
- 95 NCD's analysis of 2018 T-MSIS data. For this table, NCD used the July 2018 Center for Health Care Strategies' categorizations of state dental benefits, provided in the MOHPD created for this project to match the date of the T-MSIS data.
- 96 This figure is taken from Figure 1, which provides estimates of receipt of basic dental care by state policy. This analysis focuses on a comparison between states with no or emergency-only dental coverage and limited or extensive dental coverage. We do not estimate the cost of implementing waivers to cover dental services, because waivers are targeted to certain populations and do not necessarily provide coverage to all adults with I/DD in the state.
- 97 This was estimated from a state-by-state analysis of 2018 T-MSIS data.
- 98 NCD used an estimate of \$547, drawn from the cost per person with developmental disabilities to receive basic dental coverage, through a recent Texas waiver program, which included a cap of \$1,000 annually. Texas Health and Human Services Commission, *Dental Services for Adults with Disabilities* (Austin: Texas Health

and Human Services, 2018), https://www.hhs.texas.gov/sites/default/files/documents/laws-regulations/reports -presentations/2018/hb-3295-sb-1-dental-services-adults-disabilities-dec-2018.pdf. This estimate was specifically for people with developmental disabilities and fell within the range of estimates available for the cost of dental care. For example, the Texas Health Institute's 2021 report, *Implementing a Dental Benefit for Adults with Disabilities Can Yield Significant Cost Savings*, used a \$152 cost of a single dental visit annually, which was derived from costs for the general adult population. A 2020 analysis by ADA HPI, *Estimating the Cost of Introducing a Medicaid Dental Benefit in Virginia*, placed the average cost of dental care in states that provide comprehensive dental coverage at \$619. M. Vujicic, R. Starkel, and B. Harrison, *Estimating the Cost of Introducing Comprehensive Adult Medicaid Dental Benefits in Virginia* (Chicago: Health Policy Institute, American Dental Association, 2020), https:// vahealthcatalyst.org/wp-content/uploads/2020/01/HPI-Report-with-Intro-Letter.pdf.

- 99 NCD used the average median salary of dentists, collected from the U.S. Bureau of Labor Statistics, and provided in the Medicaid Oral Health Policy database created for this project, to adjust these figures for state variation in costs.
- 100 An umbrella review is a systematic review of previously conducted reviews of rigorous research. An umbrella review provides a rigorous comprehensive assessment of the scientific literature.
- 101 Seitz et al., "Current Knowledge on Correlations," 2019.
- 102 National Association of Dental Plans, "NADP Analysis Shows Adults with Medicaid Preventive Dental Benefits Have Lower Medical Costs for Chronic Conditions," Press Release (November 23, 2017), accessed September 29, 2021, https://www.nadp.org/PressReleases/2017/11/23/nadp-analysis-shows-adults-with-medicaid -preventive-dental-benefits-have-lower-medical-costs-for-chronic-conditions. Studies have shown associations between receiving preventive care and reduced costs of treatment for a range of chronic conditions. However, the strongest and most consistent links for reduced cost of care are for diabetes and coronary artery disease. See Yarbrough et al., *Estimating the Cost of Introducing a Medicaid Adult Dental Benefit*, 2016.
- 103 K.D. Smith, Implementing a Medicaid Dental Benefit for Adults with Disabilities Can Yield Significant Cost Savings (Austin: Texas Health Institute, 2021).
- 104 C. Yarbrough, *Estimating the Cost of Introducing a Medicaid Adult Dental Benefit in Texas STAR Plus Program* (Chicago: American Dental Association, Health Policy Institute, 2020), https://www.txdisabilities.org/public /upload/files/general/Texas_Estimate_-_4.22.pdf.
- 105 NCD calculated the number of adult Medicaid beneficiaries with I/DD who received nonemergency dental care in the ED by state, using 2018 T-MSIS data. NCD then multiplied this number by 50 percent, based on the research of ADA HPI suggesting that ED visits for nontraumatic dental care are reduced by 50 percent, using conservative estimates, within three years of implementation of a comprehensive dental benefit in Medicaid. Please see, for example, M. Vujicic, *Estimating the Cost of Introducing Comprehensive Adult Medicaid Dental Benefits in Hawaii* (Chicago: Health Policy Institute, American Dental Association, 2020), https://www.ada.org/~/media/ADA /Science%20and%20Research/HPI/Files/HPIbrief_0220_1.pdf (free account creation required to access).
- 106 National Association of Dental Plans, "NADP Analysis Shows Adults with Medicaid Preventive Dental Benefits Have Lower Medical Costs for Chronic Conditions," Press Release (November 23, 2017), accessed September 29, 2021, https://www.nadp.org/PressReleases/2017/11/23/nadp-analysis-shows-adults-with-medicaid-preventive -dental-benefits-have-lower-medical-costs-for-chronic-conditions.
- 107 S. Rosenbaum, R.D. Mauery, P. Shin, and J. Hidalgo, National Security and U.S. Child Health Policy: The Origins and Continuing Role of Medicaid and EPSDT (Washington, DC: Department of Health Policy, George Washington University School of Public Health and Health Services, 2005), https://publichealth.gwu.edu /departments/healthpolicy/CHPR/downloads/mil_prep042605.pdf.
- 108 Louisiana State Act No. 450, Revision to Louisiana Revised Statutes of 1950 (2021), https://www.legis.la.gov /legis/ViewDocument.aspx?d=1236011.
- 109 M. Musumeci, M. O'Malley Watts, and P. Chidambaram, Key State Policy Choices About Medicaid Home and Community-Based Services (Washington, DC: Kaiser Family Foundation, 2020), https://www.kff.org /report-section/key-state-policy-choices-about-medicaid-home-and-community-based-services-issue-brief/.

- 110 Centers for Medicare and Medicaid, Home and Community Based Services 1915(i) (Washington, DC: Centers for Medicare and Medicaid), accessed January 6, 2022, https://www.medicaid.gov/medicaid/home -community-based-services/home-community-based-services-authorities/home-community-based-services -1915i/index.html.
- 111 Texas Health and Human Services, "H.B. 4533 Pilot Dental Study: June 2020 Status Update Center for Analytics and Decision Support," PowerPoint Presentation (2020).
- 112 Conversation with anonymous key informants and Suma Setty, Senior Research Associate at National Center for Children in Poverty, Bank Street Graduate School of Education, conducted virtually on July 8, 2021.
- 113 Conversations with anonymous key informants, Chelsea Fosse, Senior Health Policy Analyst at Health Policy Institute, American Dental Association, and Suma Setty, Senior Research Associate at National Center for Children in Poverty, Bank Street Graduate School of Education, conducted virtually on January 11, 2021, and July 8, 2021, respectively.
- 114 Kaiser Family Foundation, Federal Medical Assistance Percentage (FMAP) for Medicaid and Multiplier, FY 2021, accessed September 29, 2021, https://www.kff.org/medicaid/state-indicator/federal-matching-rate-and -multiplier/?currentTimeframe=0&sortModel=%7B%22colld%22:%22Location%22,%22sort%22:%22asc% 22%7D.
- 115 Centers for Medicare and Medicaid Services, *Balancing Incentive Program* (Washington, DC: Centers for Medicare and Medicaid), accessed January 6, 2022, https://www.medicaid.gov/medicaid/long-term-services -supports/balancing-incentive-program/balancing-incentive-program/index.html.
- 116 See Medicaid Oral Health Policy database in appendixes to compare Medicaid FFS fees across states for a range of CDT codes. The most recently available fee schedules were reviewed.
- 117 Centers for Medicare and Medicaid Services, *CMCS Informational Bulletin: CMS Oral Health Initiative and Dental Technical Support Opportunity* (Washington, DC: Centers for Medicare and Medicaid Services, June 25, 2020), https://www.hhs.gov/guidance/sites/default/files/hhs-guidance-documents/cib062520.pdf.
- 118 Conversation with anonymous key informant, Chelsea Fosse, and Suma Setty, conducted virtually on January 11, 2021.
- 119 C. Fish-Parcham, *Improving Access to Oral Health Care for Adults with Disabilities Can Improve Their Health and Well-being* (Washington, DC: Families USA, 2019), https://familiesusa.org/wp-content/uploads/2019/10 /OH_Oral-Health-and-People-with-Disabilities_IssueBrief.pdf.
- 120 L. Slashcheva, R. Rader, and S. Sulkes, "Would People with Intellectual and Developmental Disabilities Benefit from Being Designated 'Underserved'?," AMA Journal of Ethics 18, no. 4 (2016): 422–29, https://doi.org /10.1001/journalofethics.2016.18.4.pfor1-1604.
- 121 Key stakeholder, National Council on Disability's Key Stakeholder Virtual Summit: Making Sufficient Oral Healthcare for People with I/DD a Cost-Effective Reality: Examining the Medicaid Reimbursement Rate. Held virtually via Zoom on November 17, 2020.
- 122 J. Lipper, Advancing Oral Health Through the Women, Infants, and Children Program: A New Hampshire Pilot Project (Hamilton, NJ: Center for Health Care Strategies, Inc., 2016), https://www.chcs.org/media/NH-State -WIC-Profile_041316.pdf.
- 123 Missouri Department of Mental Health, "Elks Mobile Dental Program," accessed September 29, 2021, https:// dmh.mo.gov/dev-disabilities/individuals-families/elk-dental.
- 124 Unpublished research conducted for a project focused on improving access to oral health care in New Jersey, funded by the WITH Foundation. New York: National Center for Children in Poverty.
- 125 Improving Access to Oral Health Care for Adults with Disabilities Can Improve Their Health and Well-Being (Washington, DC: Families USA, 2019), https://familiesusa.org/wp-content/uploads/2019/10/OH_Oral-Health -and-People-with-Disabilities_IssueBrief.pdf/.
- 126 Medicare Dental, Vision, and Hearing Act of 2021, H.R. 4311, 117th Cong. (2021–2022), https://www.congress .gov/bill/117th-congress/house-bill/4311?.

- 127 Department of Veterans Affairs, Office of Research and Development, *VA Research in Action: Oral Hygiene to Fight Pneumonia*, accessed September 29, 2021, https://www.research.va.gov/research_in_action/Oral -hygiene-to-fight-pneumonia.cfm.
- 128 Harvard School of Dental Medicine, "Harvard Dental Center–Cambridge," accessed September 29, 2021, https://hsdm.harvard.edu/harvard-dental-center-cambridge.
- 129 Department of Veterans Affairs, Office of Research and Development, "VA research in action: Oral hygiene to fight pneumonia," accessed September 29, 2021. https://www.research.va.gov/research_in_action/Oral -hygiene-to-fight-pneumonia.cfm#:~:text=VA%20researchers%20developed%20and%20implemented, living%20center%20and%20hospital%20patients.&text=By%20preventing%20hospital%2Dacquired%20 pneumonia,million%20as%20of%20July%202019.
- 130 Rutgers School of Dental Medicine, "Patient Care," accessed September 29, 2021, https://sdm.rutgers.edu /patient-care.
- 131 NYU School of Dentistry, "NYU Dentistry Oral Health Center for People with Disabilities," accessed September 29, 2021, https://dental.nyu.edu/patientcare/ohcpd.html.
- 132 Steve Cook, Executive Director of The Arc of Mercer County, interview conducted on May 19, 2019, for Koball et al., *Addressing Barriers to Oral Health and Health Care*, 2020.
- 133 Key stakeholder, National Council on Disability's Key Stakeholder Virtual Summit: Making Sufficient Oral Healthcare for People with I/DD a Cost-Effective Reality: Examining the Medicaid Reimbursement Rate. Held virtually via Zoom on November 17, 2020, and email correspondence with Steven Perlman, Global Clinical Director and Founder, Special Olympics Special Smiles and Clinical Professor of Pediatric Dentistry at Boston University School of Dental Medicine.
- 134 Email correspondence from Juliana David, Program Director–Oral Health, New Jersey chapter of the American Academy of Pediatrics, February 16, 2020.
- 135 R. Tipirneni, S.D. Goold, and J.Z. Ayanian, "Employment Status and Health Characteristics of Adults with Expanded Medicaid Coverage in Michigan," JAMA Internal Medicine 178, no. 4 (2018): 564, https://doi.org/10.1001 /jamainternmed.2017.7055.
- 136 Charles Gresham et al., v. Alex Michael Azar, II, Secretary, United States Department of Health and Human Services in his official capacity, et al. and State of Arkansas, No. 19-5094, 16 (2020), https://www.cadc .uscourts.gov/internet/opinions.nsf/DDBA611EB31A1A218525850E00580F2D/\$file/19-5094%20-% 201828589.pdf.
- 137 American Dental Association, *Code on Dental Procedures and Nomenclature (CDT Code)*, accessed September 29, 2021, https://www.ada.org/en/publications/cdt.
- 138 Practice #34005:The New Mexico Special Needs Dental Procedure Code, Dental Public Health Activities (Reno, NV: Association of State and Territorial Dental Directors, 2007), https://www.astdd.org/bestpractices /DES34005NMspecialneedsdentalcode.pdf.
- 139 Dental Services, 101 C.M.R. 314.00, Code of Massachusetts Regulations, https://www.mass.gov/doc/101-cmr -314-dental-services/download.
- 140 C. Yarbrough, M. Vujicic, K. Aravamudhan, and A. Blatz, An analysis of dental spending among adults with private dental benefits. Program (Chicago: American Dental Association, Health Policy Institute, May 2016), https://www.ada.org/-/media/project/ada-organization/ada/ada-org/ada/ada/science-and-research/hpi/files /hpibrief_0516_1.pdf.
- 141 Centers for Medicare and Medicaid Services, State Waivers List (Washington, DC: Centers for Medicare and Medicaid Services), https://www.medicaid.gov/medicaid/section-1115-demo/demonstration-and-waiver-list /index.html?search_api_fulltext=&items_per_page=50&f%5B0%5D=state_waiver_status_facet%3A1561& f%5B1%5D=waiver_state_facet%3A781#content#content#content.



National Council on Disability 1331 F Street, NW, Suite 850 Washington, DC 20004